### **B60K**

ARRANGEMENT OR MOUNTING OF PROPULSION UNITS OR OF TRANSMISSIONS IN VEHICLES; ARRANGEMENT OR MOUNTING OF PLURAL DIVERSE PRIME-MOVERS IN VEHICLES; AUXILIARY DRIVES FOR VEHICLES; INSTRUMENTATION OR DASHBOARDS FOR VEHICLES; ARRANGEMENTS IN CONNECTION WITH COOLING, AIR INTAKE, GAS EXHAUST OR FUEL SUPPLY OF PROPULSION UNITS IN VEHICLES

#### **Definition statement**

This place covers:

Particular arrangements or mounting in vehicles of:

- Propulsion units or diverse prime movers (electrical, steam, internal-combustion, jet-propulsion, hybrid or other propulsion units).
- · Transmissions.
- Diverse elements of propulsion units: cooling system, air intake or gas exhaust, fuel supply, element in connection with the power supply from force of nature (e.g. sun, wind),
- · Auxiliary drives devices,
- Instrumentation or dashbord.

# Relationships with other classification places

The following subject matters are not covered by this subclass:

- Subclass <u>B60B</u> and <u>B60C</u> embrace all vehicle wheels and tyres, except wheels for roller skates <u>A63C 17/22</u>, wheels for model railway vehicles <u>A63H 19/22</u>, and special adaptations of wheels or tyres for aircraft <u>B64C 25/36</u>.
- Subclass <u>B60C</u> embraces the connection of valves to inflatable elastic bodies in general, and in this respect it is not limited to vehicles.
- Subclass B60L embraces certain electric equipment of all electrically-propelled vehicles.
- Subclass <u>B60M</u> embraces certain power supply for, but external to, any kind of electricallypropelled vehicle
- Subclass <u>B60R</u> embraces safety belts or body harnesses used in all types of land vehicles
- Subclass <u>B60S</u> is a residual group for servicing, cleaning, repairing, supporting or lifting of vehicles.
- Subclass <u>B60T</u> includes brake control systems of general applicability, and in this respect it is not limited to vehicles. It also includes rail-vehicle power-brake systems and some features of railvehicle brake systems

Conjoint control of different drive units are not any more in this subclass; they are classified in subclass B60W.

### References

#### Informative references

Wheel chairs	<u>A61G</u>
Suspension	<u>B60G</u>
Cooling, heating, venting devices especially for passenger, these groups comprise also the devices which are used for conjoint climatisation for the passenger space and for other devices (like a battery for example).	<u>B60H</u>
Seats in a vehicle	<u>B60N</u>

Power driven steering	B62D 5/00
Dynamo electric machines	<u>H02K</u>

# **Glossary of terms**

In this place, the following terms or expressions are used with the meaning indicated:

Automatic control	Using control systems for automatizing or assisting, to a full- or partial extent, tasks associated with driving of the vehicle, e.g. those normally carried out by the driver or those necessary to control the motion of the vehicle.
Auxiliary equipment	A subsidiary or supplementary device of the propulsion, transmission or other units of the vehicle, e.g. a pump for supply of pressure for the control unit.
Conjoint Control	A programmed or condition-responsive automatic controller onboard the vehicle, embodying control logic for plural vehicle subunits and sends control signals to actuators of two or more vehicle sub-units, so that the sub-units act together to solve a particular problem or in response to a particular driving condition.
Cruise control ACC	A system for automatically controlling vehicle speed, which may include additional functions e.g. control of distance between vehicles, so-called "Adaptive Cruise Control" (ACC).
Drive control system	An electronic system in a road vehicle for automatically controlling the movement of that vehicle in order to take certain actions.
Driving parameter	All input or output parameters of the road vehicle drive control systems, e.g. road specific parameters, driver or passenger related parameters, state variables of motion of the vehicle body or parameters related to the vehicle itself like load or weight of the vehicle
Hybrid vehicles HEV	Vehicles having two or more prime movers of more than one type for mutual or common propulsion, e.g. HEV: electrical and internal combustion motors, and that are either singularly or in combination used for propulsion of the vehicle.
Road vehicle	A motorised passenger vehicle normally under the control of a human driver for transportation on roads, e.g. an automobile, truck or bus
Drive-unit	Propulsion unit together with transmission, a "drive-unit" can additionally include the ultimate driven unit
Sub-Unit	One of the following vehicle systems: propulsion systems; clutch system; change-speed gearing system; system for distributing drive torque between front and rear axles; axle differential system; brake system; steering system or suspension system; energy storage means; fuel cells or other auxiliary equipments
Transmission	All propulsion parts linking propulsion units, e.g. engines, to ultimate propulsive elements, e.g. wheels
Vehicle	All vehicles except those restricted to one of the following types of vehicles: rail vehicles, waterborne vessels, aircraft, space vehicles, hand carts, cycles, animal-drawn vehicles, and sledges, which are covered by the relevant subclasses of B61 - B64. Thus, the term "vehicle" includes:- vehicular characteristics which are common to more than one of the above listed types;- certain characteristics restricted to automobiles, road or cross-country trailers

# **B60K 1/00**

Arrangement or mounting of electrical propulsion units (B60K 7/00 takes precedence; arrangement or mounting of plural diverse prime-movers for mutual or common propulsion B60K 6/00; electric transmission arrangements B60K 17/12; electric equipment or propulsion of electrically-propelled vehicles per se B60L; current-collectors for power supply lines of electrically-propelled vehicles B60L 5/00)

#### References

# Limiting references

This place does not cover:

Arrangement or mounting of plural diverse prime-movers for mutual or common propulsion	B60K 6/00
Hybrid vehicles having transmission units for driving a plurality of drive axles, e.g. four-wheel drive	B60K 6/52
Disposition of motor in, or adjacent to, traction wheel;the motor being electric	B60K 7/00, B60K 7/0007
Electric transmission arrangements	B60K 17/12
Four wheel drive vehicle with one electric motor for driving one axle	B60K 17/358
Current-collectors for power supply lines of electrically-propelled vehicles	B60L 5/00
Method, circuits or devices for controlling the traction motor speed of electric vehicle	B60L 15/00
Conjoint control of electric propulsion units	B60W 10/08
Conjoint control of hybrid vehicles.	B60W 20/00
Steering non-deflectable wheels by differentially driving ground-engaging elements	B62D 11/02
Arrangement for handling mechanical energy structurally associated with the dynamo electric machine.	H02K 7/00

#### Informative references

Four wheel drive vehicle with one electric motor for driving one axle	B60K 17/356
Motor driven wheel chairs	A61G 5/04
Electric equipment or propulsion of electrically propelled vehicles	B60L
Current-collectors for power supply lines of electrically-propelled vehicles	B60L 5/00
Superstructure for passenger vehicles	B62D 31/00
Dynamo-Electric Machines : also the direct association of the dynamo- Electric Machine with another component	<u>H02K</u>
Machines with counter rotating rotors	H02K 16/005
Control of electric motors	<u>H02P</u>

# **B60K 1/04**

of the electric storage means for propulsion (exchanging batteries for electric propulsion of vehicles <u>B60L 53/80</u>; for auxiliary purposes only <u>B60R 16/04</u>; supplying batteries to, or removing batteries from, vehicles <u>B60S 5/06</u>)

#### References

### Limiting references

This place does not cover:

Exchanging batteries for electric propulsion of vehicles	B60L 53/80
Arrangement of non- propulsive batteries	B60R 16/04
Servicing station for replacing batteries	B60S 5/06

#### Informative references

Attention is drawn to the following places, which may be of interest for search:

Electric storing means specially adapted for HEVs	B60K 6/28
Fuel cells specially adapted for HEVs	B60K 6/32
Cooling of the batteries using HVAC of the vehicle	B60H 1/00278
Batteries or fuel cell security problems in electric vehicles	B60L 3/0046
Connecting elements for charging the batteries	B60L 53/00
Exchange of the energy storage elements for electric vehicles	B60L 53/80
Braking elements using wheel movement for accumulating energy, e.g. by driving air compressors	B60T 1/10
Electrochemical generators per se	<u>H01M</u>
Fuel cells	H01M 8/00
Heating of fuel cell	H01M 8/04007
Heating and cooling of batteries	H01M 10/60
Heating and cooling of batteries in the vehicle	H01M 10/625
Housings or Holders for batteries	H01M 50/20
Fixing of the housing of the batteries to the vehicle if the invention is on the housing of the batteries	H01M 50/249

# **Special rules of classification**

If there exists a second prime mover, e.g. an internal combustion engine (ICE) or hydraulic accumulator, classification is additionally made in  $\underline{\mathsf{B60K}\ 6/00}$ .

### **B60K 3/00**

Arrangement or mounting of steam or gaseous-pressure propulsion units (B60K 7/00 takes precedence; arrangement or mounting of plural diverse prime-movers for mutual or common propulsion B60K 6/00; gaseous-pressure transmission arrangements B60K 17/10)

#### **Definition statement**

This place covers:

This groups comprise documents concerning the arrangement or mounting in the vehicle of the steam engine or gaseous-pressure propulsion. The engine per se is classified in <u>F01K</u>, <u>F01B</u>, <u>F02C</u>.

#### References

# Limiting references

This place does not cover:

Arrangement or mounting of plural diverse prime-movers for mutual or common propulsion	<u>B60K 6/00</u>
Disposition of motor in, or adjacent to, traction wheel	B60K 7/00
Gaseous-pressure transmission arrangements	B60K 17/10

#### Informative references

Attention is drawn to the following places, which may be of interest for search:

Hybrid vehicles using fluid storing means	B60K 6/08
Engines using uniflow principle	F01B 17/00
Steam engines	F01B 17/04
Steam engine plants; For driving vehicles	F01K, F01K 15/02
Turbines	<u>F02C</u>

# **B60K 5/00**

Arrangement or mounting of internal-combustion or jet-propulsion units (<u>B60K 7/00</u> takes precedence; arrangement or mounting of plural diverse prime-movers for mutual or common propulsion <u>B60K 6/00</u>)

#### **Definition statement**

This place covers:

These groups comprise documents concerning the arrangement of an internal combustion motor in the vehicle. A damping means, rubber or the control of a damping means per se are in <u>F16F</u>.

## References

#### Limiting references

This place does not cover:

Motor arranged in or approximate to the wheel	B60K 7/00
Understructures of the vehicle with resilient means for suspension	B62D 21/11

Understructures : front and rear frame of the vehicle	B62D 21/152
Combustion engines per se	<u>F02B</u>
Combinations of the engines with mechanical gearing.	F02B 61/06
Shock absorbers; Means for damping vibration, fluid dampers and control therefore.	<u>F16F</u>

# **B60K 5/02**

with the engine main axis, e.g. crankshaft axis, substantially in or parallel to the longitudinal centre line of the vehicle

## Special rules of classification

This group is given only if the fact that the crankshaft axis is parallel to the longitudinal centre line of the vehicle is important for the invention.

# **B60K 5/04**

with the engine main axis, e.g. crankshaft axis, transversely to the longitudinal centre line of the vehicle

# Special rules of classification

This group is given only if the fact that the crankshaft axis is transversal to the longitudinal centre line of the vehicle is important for the invention.

# **B60K 5/06**

with the engine main axis substantially vertical

### Special rules of classification

This group is given only if the fact that the crankshaft axis is vertical is important for the invention.

#### **B60K 6/00**

Arrangement or mounting of plural diverse prime-movers for mutual or common propulsion, e.g. hybrid propulsion systems comprising electric motors and internal combustion engines {; Control systems therefor, i.e. systems controlling two or more prime movers, or controlling one of these prime movers and any of the transmission, drive or drive units (arrangement or mounting in vehicles of electrical gearing, in which an electrical machine serves only as reduction gearing and not as the prime mover and in which no electrical storing means are used B60K 17/12; control and regulation of purely electrical prime movers B60L; prime-movers comprising electrical and internal combustion motors in a common engine block or housing per se F02B 65/00; electric motors or motor-generators used for starting the combustion engine F02N 11/04; electric motors for synchronising gearing F16H 3/12 )}{Informative references: mechanical gearings with secondary electric drive F16H 3/72; arrangements for handling mechanical energy structurally associated with the dynamo-electric machine H02K 7/00; machines comprising structurally interrelated motor and generator parts H02K 51/00; dynamo-electric machines not otherwise provided for in H02K see H02K 99/00}

#### **Definition statement**

This place covers:

The arrangement and mounting of different prime-movers for common propulsion of a vehicle.

Hybrid propulsion systems comprising electrical and combustion engines.

Prime-movers comprising internal combustion motor and energy storing means.

## Relationships with other classification places

<u>B60K 6/00</u> is the place where the layout and arrangement of hybrid propulsion systems will be classified. The control of these systems will be classified in subclass <u>B60W 20/00</u> and <u>B60W 10/00</u> for the type of the controlled unit with additional classification symbol in this group when the type of hybrid propulsion system is of interest. Combustion engine features are classified per se in the relevant subclasses <u>F02B</u>, <u>F02D</u>, <u>F02N</u>. Transmission or clutch features per se are classified in the relevant subclasses <u>F16H</u> or <u>F16D</u>.

#### References

#### Limiting references

This place does not cover:

Propulsion of purely electrically-propelled vehicles with power supplied within the vehicle	B60L 50/00 - B60L 58/00
Control of the hybrid vehicles	B60W 20/00
Propulsion control with common controlling member for different functions	B60W 30/18181

#### Informative references

Electric motors mounted in or adjacent to the wheels	B60K 7/00
--	-----------

Hydrostatic gearing, in which pump/motors serve only as a reduction gearing and not as prime-mover, in which no accumulators are used	B60K 17/10
Electric gearing, in which electric machines serve only as a reduction gearing and not as prime-mover and in which no storing means are used	B60K 17/12
Transmission arrangements for driving front and rear wheels, having one or more electric or hydraulic motors for driving wheels	B60K 17/356
Prime movers comprising electric motors and ICE in a common engine block or housing	F02B 65/00
Electric motors or motor-generators used for starting the combustion engine	F02N 11/04
Electric motors for synchronizing gearing	F16H 3/12
Mechanical gearings having orbital motion with secondary drive in order to vary speed continuously	F16H 3/72
Control of gear shifting per se	F16H 61/00
Control of hydrostatic gearings, also using accumulators	F16H 61/40
Arrangements for handling mechanical energy structurally associated with the dynamo-electric machine	H02K 7/00
Dynamo-electric gears, i.e. dynamoelectric means for transmitting mechanical power comprising structurally interrelated motor and generator parts	H02K 51/00

## Special rules of classification

Whenever one or more specific aspects of subunits are concerned, classification should be given for each of the different subunit in  $\underline{\mathsf{B60K}\ 6/22}$  and a classification symbol should be added in the relevant place for the architecture  $\underline{\mathsf{B60K}\ 6/42}$  and also for the driveline architecture  $\underline{\mathsf{B60K}\ 6/50}$ .

When classifying in one of groups  $\underline{B60K6/22}$ ,  $\underline{B60K6/42}$  or  $\underline{B60K6/50}$ , further technical classification, which is considered to represent information of interest for search should be classified in the other subgroups of  $\underline{B60K6/00}$  to enable searching using combination of classification symbols. Where appropriate, classification symbols should be given for the architecture of the hybrid propulsion system in groups  $\underline{B60K6/42} - \underline{B60K6/485}$  and for the arrangement or kind of transmission units in groups  $\underline{B60K6/50} - \underline{B60K6/547}$ .

The flywheel storing means are classified in <u>B60K 6/105</u> if the power transmission is mechanical and in <u>B60K 6/30</u> if the power transmission is purely electrical.

The power split transmission architecture  $\underline{B60K}$  6/445 is to be classified also in  $\underline{F16H}$  2037/0866 for distributing type, in  $\underline{F16H}$  2037/088 for summing type and  $\underline{F16H}$  2037/101 for parallel type,  $\underline{F16H}$  2037/102 or  $\underline{F16H}$  2037/104 for crossed connections of several planetary sets,  $\underline{F16H}$  2037/103 for Ravigneaux type.

Use of the Indexing Code scheme is mandatory. When classifying in group  $\underline{B60K\ 6/00}$  classification must also be made in groups  $\underline{B60K\ 6/00} - \underline{B60K\ 6/54}$  for additional features, in  $\underline{B60Y\ 2200/00}$  for vehicle type, in  $\underline{B60Y\ 2400/00}$  for special features in general, in  $\underline{B60Y\ 2300/00}$  in order to identify the purpose and in  $\underline{B60W\ 10/00}$  for multiple controlled sub-units and in  $\underline{B60W\ 2510/00} - \underline{B60W\ 2530/213}$  for controller input parameters and in  $\underline{B60W\ 2710/00} - \underline{B60W\ 2720/406}$  for the output target values.

# **Glossary of terms**

In this place, the following terms or expressions are used with the meaning indicated:

Energy storing means	Apparatus for storing propulsive energy and providing stored energy to drive the prime-mover or the ultimate propulsive elements, e.g. wheels.
Hybrid electric vehicle	Vehicles having an electric prime-mover and a combustion engine, in which the electric prime-mover and the combustion engine either singly or in combination, drive the ultimate propulsive elements, e.g. wheels.
Motor-generator	An electric machine, such as a motor or a generator or a mechanical combination thereof, which can provide positive mechanical output force or torque and which can function at other times as an electric generator.
Prime-mover	A propulsion unit or source of motive power providing a mechanical output, e.g. via a rotating shaft.

# **Synonyms and Keywords**

In patent documents, the following abbreviations are often used:

# **B60K 6/42**

# characterised by the architecture of the hybrid electric vehicle

# **Glossary of terms**

In this place, the following terms or expressions are used with the meaning indicated:

Series type or Range extender

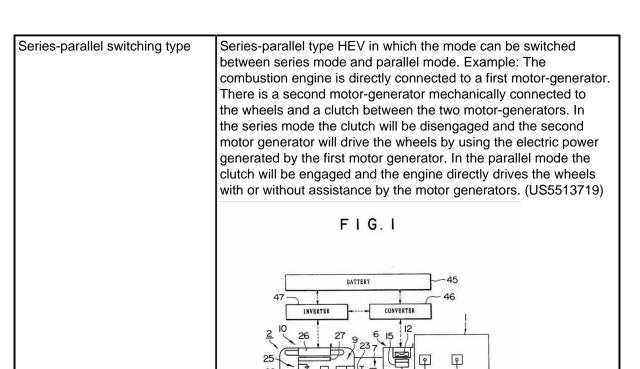
HEVs having at least two motor-generators in which the first motor-generator is mechanically connected for driving or braking the wheels supplied by a battery which power is mostly generated by the second motor-generator mechanically connected to the combustion engine. Example: The combustion engine is mechanically connected to a motor-generator. The combustion engine is not mechanically connected to the wheels. All the output energy of the combustion engine is converted to electrical energy. The energy is used to drive a second electric machine connected to the wheels and/or to charge the energy storing means. The second electric machine will be used as generator during braking. (US5214358, example also classified in B60K 6/30 for mechanical accumulators)

Series-parallel type

# Parallel type HEVs having a single motor-generator in which both the combustion engine and the motor-generator can directly drive the wheels. Parallel type HEVs in which the motor-generator only assist the combustion engine and cannot drive the wheels alone are specially defined as 'motor assist type'. Therefore 'parallel type' is assigned to HEVs in which the motor generator can drive the wheels alone without the engine being connected to the wheels. Example: There is a single motor-generator and the combustion engine is mechanically connected to the motor-generator, via a clutch or via differential gearing. The motor-generator is also mechanically connected to the wheels. The vehicle is driven electrically by the motor-generator or mechanically by the engine or by both in combination. (EP941883) Parallel type HEV in which the motor-generator only assist Motor-assist type the combustion engine and cannot drive the wheels alone. Example: The motor-generator is mechanically connected to the engine. There is no clutch or differential gearing between motor-generator and engine. The combustion engine is mechanically connected to the wheels. (FR2480042) FIG. 1

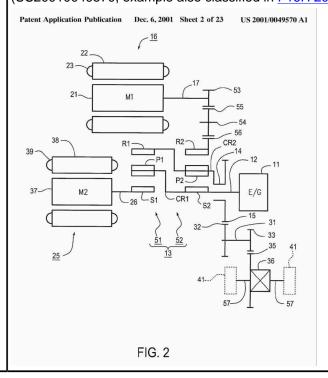
HEV having at least two motor-generators, which include the

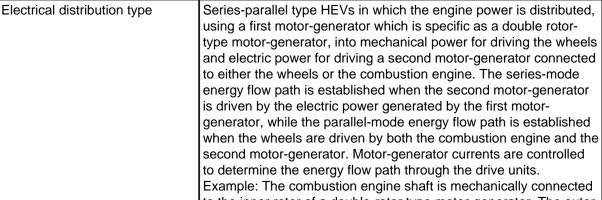
functions of both the series type and the parallel type.



Differential gearing distribution type

Series-parallel type HEVs in which the combustion engine power is distributed or summed by a differential, e.g. a planetary gearing, to the first motor-generator and the wheels, and the electric power generated by the first motor-generator is used to drive the second motor-generator mechanically connected to either the wheels or the combustion engine. The seriesmode energy flow path is established when the second motorgenerator is driven by the electric power generated by the first motor-generator, while the parallel-mode energy flow path is established when the wheels are driven by both the combustion engine and the second motor-generator. Motor-generator currents are controlled to determine the energy flow path through the drive units. Example: The combustion engine is mechanically connected to a motor-generator via a first element of a differential gearing. A second motor-generator is connected to a second element of the differential gearing. The differential gearing also connects one or both of the motor-generators to the wheels. (US20010049570, example also classified in F16H 2037/102)





to the inner rotor of a double-rotor type motor-generator. The outer rotor of the double-rotor type is connected to the second motor generator which is connected to the shaft driving the wheels. (US5988307)

Fig. 1

20

38

22

Ndf

23

24

24

25

5,988,30

# **B60K 6/50**

# Architecture of the driveline characterised by arrangement or kind of transmission units

#### **Definition statement**

This place covers:

Particular arrangements of transmission units.

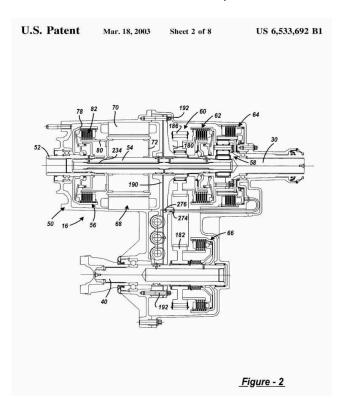
Kind or type of transmission units, e.g. CVT.

# **B60K 6/52**

# Driving a plurality of drive axles, e.g. four-wheel drive

# **Special rules of classification**

If the invention information is related to the transfer gearing independent of the hybrid layout it will be also classified in  $\underline{\mathsf{B60K}\ 17/34}$ . Example: US6533692

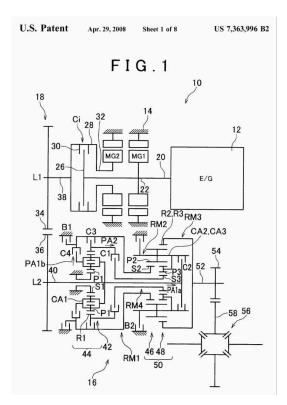


### B60K 6/54

# Transmission for changing ratio

# Special rules of classification

The aspect of the transmission unit per se are to be classified in the relevant groups of subclass <u>F16H</u>, for example if the invention is related to the Ravigneaux planetary set placed downstream of a power split electric transmission, the classification <u>F16H 3/666</u> is also given. Example: US7363996



# **B60K 7/00**

Disposition of motor in, or adjacent to, traction wheel (roller-skate driving mechanisms A63C 17/12)

### **Definition statement**

This place covers:

Inventions related to a particular disposition of the motor regarding to the wheel. The term "in, or adjacent to" means there is one motor to drive one wheel (or dual wheels forming a unit). No differential there in between.

#### References

# Limiting references

This place does not cover:

One motor mounted directly on a propulsion axle for rotating right and left wheels of this axle (for example using a differential between the motors and the driven wheels)

B60K 2001/001

Attention is drawn to the following places, which may be of interest for search:

Arrangement or mounting of electrical propulsion units	B60K 1/00
Hybrid vehicles	B60K 6/00
Arrangement in connection of cooling a propulsion unit	B60K 11/00
Transmission disposed in or adjacent the vehicle wheel	B60K 17/043
Wheelchairs	A61G 5/00
Resilient suspension	B60G 3/00
Electric equipment or propulsion of electrically propelled vehicles	<u>B60L</u>
Arrangements of braking elements	B60T 1/00
Steering linkages	B62D 7/00
Dynamo electric machines (electric motors)	<u>H02K</u>

# Special rules of classification

All documents showing in a schematic way a hybrid or electric vehicle having hub motors in the wheels should not be classified in this group. However, a code for additional information could be given.

Use of the Indexing Code scheme is mandatory for this main group. Additional information should be given in <u>B60K 17/043</u> if a transmission is used.

# **B60K 7/0007**

# {the motor being electric}

# References

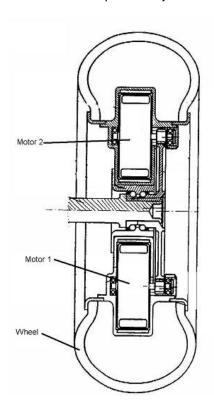
## Informative references

Structural association of electro motor with clutches, brakes, gears,	H02K 7/1163
pulleys etc.	

# {with two or more motors driving a single wheel}

# **Definition statement**

This place covers:

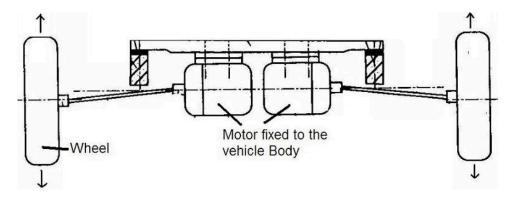


{the motor moving together with the vehicle body, i.e. moving independently from the wheel axle}

# **Definition statement**

This place covers:

Illustrative example of subject matter classified in this group.

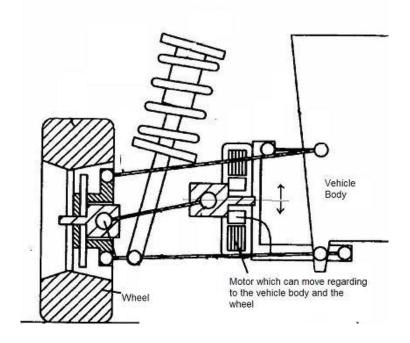


# B60K 2007/0053

{the motor moving relative to the vehicle body and to the wheel axle}

# **Definition statement**

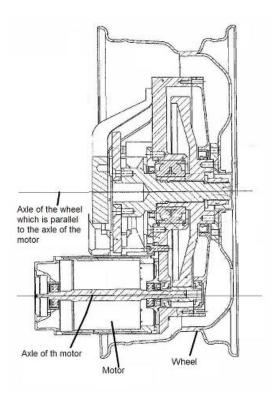
This place covers:



# {the motor axle being parallel to the wheel axle}

# **Definition statement**

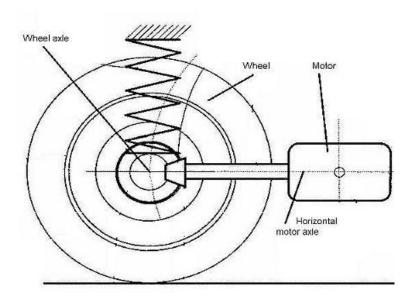
This place covers:



# {the motor axle being horizontal}

# **Definition statement**

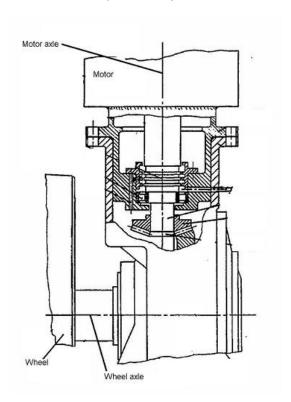
This place covers:

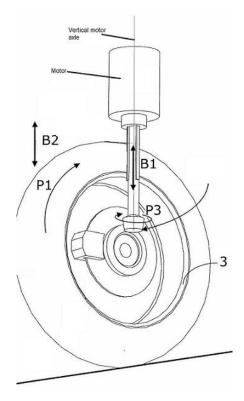


# {the motor axle being vertical}

# **Definition statement**

This place covers:



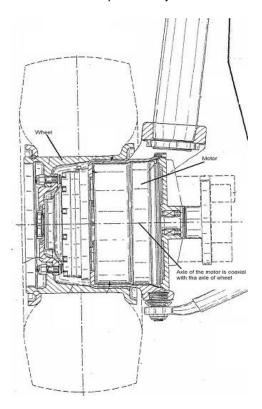


# {the motor axle being coaxial to the wheel axle}

# **Definition statement**

This place covers:

Illustrative example of subject matter classified in this group.



# References

### Informative references

Arrangement or mounting of electrical propulsion units	B60K 1/00
One motor mounted directly on a propulsion axle for rotating right and left wheels of this axle (for example using a differential between the motors and the driven wheels).	B60K 2001/001
Hybrid vehicles	B60K 6/00
Arrangement in connection of cooling a propulsion unit	B60K 11/00
Transmission disposed in or adjacent the vehicle wheel	B60K 17/043
Wheelchairs	A61G 5/00
Resilient suspensions	B60G 3/00
Electric equipment or propulsion of electrically propelled vehicles	<u>B60L</u>
Arrangements of braking elements	B60T 1/00
Steering linkages	B62D 7/00
Dynamo electric machines (electric motors)	<u>H02K</u>

## Special rules of classification

Use of the Indexing Code scheme is mandatory for this main group. Addition information should be given in <u>B60K 17/043</u> if a transmission is used.

# **Glossary of terms**

In this place, the following terms or expressions are used with the meaning indicated:

In, or adjacent to	there is one motor to drive one wheel (or one dual wheels). No
	differential therebetween.

# **B60K 8/00**

# Arrangement or mounting of propulsion units not provided for in one of the preceding main groups

#### **Definition statement**

This place covers:

These groups comprise documents concerning the arrangement of a motor in a vehicle. The drive motor per se should be classified elsewhere.

#### References

#### Informative references

Attention is drawn to the following places, which may be of interest for search:

Hot gas displacement engines, use of waste heat of combustion engines	<u>F02G</u>
Spring, weight inertia or like motors	<u>F03G</u>

# **B60K 11/00**

Arrangement in connection with cooling of propulsion units (heating the interior space B60H; cooling internal combustion engines per se F01P)

#### **Definition statement**

This place covers:

Documents concerning the arrangement in connection with cooling of the propulsion units in the vehicle.

#### References

#### Limiting references

This place does not cover:

Combustion air intakes	B60K 13/00
Cooling of internal combustion engines	<u>F01P</u>
Ventilators, fans	<u>F04D</u>
Radiators	F28F

Attention is drawn to the following places, which may be of interest for search:

Arrangement of heat exchanger/condenser/evaporator for passenger spaces of vehicles	B60H 1/3227
Sound isolating elements	B60R 13/08
With multiple heat exchangers	F01P 2003/182
Guiding or ducting air to, or from, ducted fan	F01P 5/06
Guiding or ducting cooling air	F01P 11/10
Filtering, silencing cooling air	F01P 11/12

# **B60K 11/02**

# with liquid cooling

#### **Definition statement**

This place covers:

These groups comprise an arrangement whereby the element to be cooled (for example the motor) is cooled by liquid.

#### References

# Limiting references

This place does not cover:

Air inlets	B60K 11/08
------------	------------

# B60K 11/04

# Arrangement or mounting of radiators, radiator shutters, or radiator blinds {(B60K 11/085 takes precedence)}

#### **Definition statement**

This place covers:

- Mounting or arrangement of radiators
- Radiator shutters or blinds mounted directly on the radiator.

### References

### Limiting references

This place does not cover:

Shutters or blinds in the air Inlet; details of the air inlet	B60K 11/08
Combustion air intakes	B60K 13/00
Cooling of internal combustion engines	<u>F01P</u>
Arrangement or mounting of radiator	F01P 3/18
Radiators	<u>F28F</u>

# Special rules of classification

Invention classification is given only when the fixing part is on the vehicle. When the fixing part is on the radiator, see groups  $\underline{\text{F01P 3/18}}$  or  $\underline{\text{F28F}}$ .

## **B60K 11/06**

## with air cooling

## **Definition statement**

This place covers:

These groups comprise an arrangement whereby the element to be cooled (for example the motor) is cooled by air. The way the air is ducted to a radiator (air to liquid heat exchanger) is therefore classified in groups B60K 11/02 or B60K 11/08.

# **B60K 11/08**

# Air inlets for cooling; Shutters or blinds therefor {(radiator or grille guards B60R 19/52)}

#### **Definition statement**

This place covers:

Also air guiding walls in the air inlet passage.

#### References

## Limiting references

This place does not cover:

Ol. Warrand Parks Parks and John March Parks	D001/ 44/04
Shutters or blinds directly mounted for the radiator	B60K 11/04

#### Informative references

Attention is drawn to the following places, which may be of interest for search:

Guiding or ducting cooling air to, or from, liquid to air heat exchangers	F01P 11/10
---	------------

### **Glossary of terms**

In this place, the following terms or expressions are used with the meaning indicated:

Air Inlet	space between the car body opening to the radiator (directly on
	the radiator: see B60K 11/04, after the radiator: see B60K 11/02 or
	B60K 11/06)

# **B60K 11/085**

# {with adjustable shutters or blinds}

#### References

#### Informative references

Attention is drawn to the following places, which may be of interest for search:

Controlling of coolant flow for engines by throttling amount of air flowing to heat exchanger	F01P 7/10
Air flow control member (e.g. louvres, grilles or flaps) in air conditioning apparatus	F24F 13/08
Using more than one tilting member	F24F 13/1413
With parallel lamellae	F24F 13/15

# **B60K 13/00**

Arrangement in connection with combustion air intake or gas exhaust of propulsion units (extensions for melting snow or ice on roads or like surfaces E01H 5/00, E01H 6/00; forming part of the engine F01N; supplying combustion engines with combustible mixtures or constituents F02M)

#### **Definition statement**

This place covers:

arrangement in the vehicle of combustion air intake or gas exhaust of propulsion unit.

#### References

#### Limiting references

This place does not cover:

Gas exhausts per se	<u>F01N</u>
Air intakes/cleaners for combustion motor	F02M 35/00
Pipes in general	F16L

#### Informative references

Additives to exhaust also	<u>F01N</u>
Pipes used for noise absorbing in form of hangers or supports	F16L 55/035

#### **B60K 13/02**

# concerning intake

#### **Definition statement**

This place covers:

This group comprises for example arrangement of air intake in the car body and the arrangements made in the vehicle between the air intake to the air cleaner.

#### References

#### Limiting references

This place does not cover:

Supplying combustion engine with combustible mixture or constituents thereof	<u>F02M</u>
Combustion-air cleaners, air intakes, intake silencers, or induction systems for internal-combustion engines	F02M 35/00
Air intake with filter	F02M 35/024
Arrangement of the air intake system in the engine compartment.	F02M 35/161

#### Informative references

Attention is drawn to the following places, which may be of interest for search:

Bumper	B60R 19/00
Intercooler	F02B 29/04

#### B60K 13/04

concerning exhaust ({collecting exhaust gases with central suction systems not forming part of vehicles, e.g. in workshops or tunnels <u>B08B 15/002</u>, otherwise along carriageways <u>E01C 1/005</u>;} extensions for melting snow on roads <u>E01H 5/00</u>, <u>E01H 6/00</u>; exhaust or silencing apparatus for internal combustion engines per se <u>F01N</u>; {pipes, joints or supports therefor <u>F16L</u>})

# **Definition statement**

This place covers:

Specific arrangement in the vehicle of exhaust element or structure used to fasten exhaust element to a vehicle if the invention is on the vehicle side (special adaptation of the vehicle structure) and not on the exhaust side.

- Fixing element of the exhaust if the invention is related to the fixing element mounted on the vehicle frame and not on the exhaust, e.g. fixing bracket adapted to vehicle frame.
- Arrangement of a urea tank in the vehicle.

#### References

#### Limiting references

This place does not cover:

Thermal isolation F01N 13	<u>/14</u>
---------------------------	------------

Limiting references

Fixing exhaust manifold, exhaust pipes to the vehicle body	F01N 13/1805
--	--------------

#### Informative references

Attention is drawn to the following places, which may be of interest for search:

Exhaust or silencing apparatus	<u>F01N</u>
--------------------------------	-------------

# Special rules of classification

"Fixing means for the exhaust manifold or exhaust pipes to the vehicle body" are not classified in B60K 13/04 but in F01N 13/1805. These groups only comprise arrangement of the vehicle frame for mounting the exhaust, like for example, a specific fixing bracket on the vehicle frame. Further examples of documents classified in B60K 13/04 could be a pipe or a urea tank extending through a specific area in the vehicle.

# **B60K 13/06**

# using structural parts of the vehicle as ducts, e.g. frame parts

#### References

#### Informative references

Attention is drawn to the following places, which may be of interest for search:

A specific form of the carroserie to duct the air in an air intake	<u>B62D</u>
Understructure forming fluid or electrical conduit means	B62D 21/17
Superstructure	B62D 25/00
Floor or bottom sub- units	B62D 25/20

# **B60K 15/00**

Arrangement in connection with fuel supply of combustion engines {or other fuel consuming energy converters, e.g. fuel cells}; Mounting or construction of fuel tanks (tanks in general <u>B65D</u>, <u>F17C</u>; supplying combustion engines with combustible mixtures or constituents <u>F02M</u>)

#### **Definition statement**

This place covers:

Arrangement of tanks in connection with fuel supply of combustion engines. Also for arrangement of gas tank in the vehicle.

#### References

#### Limiting references

This place does not cover:

Arrangement of the urea tank in the vehicle	B60K 13/04
Tank vehicles	B60P 3/22
Fuel tanks specially adapted for motor cycles	B62J 35/00
Tank for aircraft	B64D 37/02

Urea Tank	F01N 2610/148
-----------	---------------

Attention is drawn to the following places, which may be of interest for search:

Delivering dispensing transferring liquid to reservoir of vehicle	B67D 7/00
Controlling the feeding of liquid fuel from storage container to carburettors.	F02D 33/003
Supplying combustion engine with combustible mixture or constituent thereof.	<u>F02M</u>
Apparatus for feeding liquid fuel from storage container to carburettors.	F02M 37/00
Valves	<u>F16K</u>
Gas tank in general	<u>F17C</u>
Measuring liquid level	G01F 23/00
Fuel cell	H01M 8/00
Reactant storage in fuel cell	H01M 8/04201

## B60K 15/01

# Arrangement of fuel conduits (chassis frame forming fluid conduit means B62D 21/17)

# References

#### Informative references

Attention is drawn to the following places, which may be of interest for search:

Injection moulding	B29C 45/00
Layered tubular products	B62B 1/08
Pipes in general and connection thereof	<u>F16L</u>

# **B60K 15/03**

Fuel tanks (chassis frame comprising fluid storage compartment <u>B62D 21/16</u> {; Details of the fuel feeding system related to the fuel tank <u>F02M 37/0076</u>})

#### References

# Informative references

Arrangement of the urea tank in the vehicle	B60K 13/04
Additives to exhaust (urea)	F01N 3/2066
Urea tanks per se (storage means for substances, e.g. tanks or reservoirs)	F01N 2610/1406
Constructional details; Manufacturing or assembly of elements of fuel system; Materials therefor	F02M 37/0011

Fuel feeding system for combustion engine for multiple separate fuel tanks	F02M 37/0088
Fuel feeding system for combustion engine for saddle tanks	F02M 37/0094
Armoured vehicle	<u>F41H</u>

# B60K 15/03006

{Gas tanks (B60K 15/07 takes precedence)}

#### References

# Limiting references

This place does not cover:

Of gas tanks	<u>B60K 15/07</u>

#### Informative references

Attention is drawn to the following places, which may be of interest for search:

Engines characterised by operating on gaseous fuels; Plants including such engines	F02B 43/00
Controlling engines characterised by their use of non-liquid fuels, pluralities of fuels, or non-fuel substances added to the combustible mixtures	F02D 19/00
Apparatus for supplying engines with non-liquid fuels, e.g. gaseous fuels stored in liquid form	F02M 21/00
Vessels for containing or storing compressed, liquefied or solidified gases; fixed capacity gas holders	<u>F17C</u>
Pressure vessels, gas tank	F17C 1/00
Pipe-line systems for liquid gas	F17D 1/08

# B60K 15/03177

{made of non-metallic material, e.g. plastics, or of a combination of non-metallic and metallic material (B60K 15/03006 takes precedence)}

## References

### Limiting references

This place does not cover:

Gas tanks	B60K 15/03006
-----------	---------------

### Informative references

Blow moulding	B29C 49/00
Blow moulding with insert	B29C 49/20
For specific joining process	B29C 65/00

Welding	B29C 65/02
Riveting	B29C 65/60
Joining elements to hollow article	B29C 65/7802
Shaping techniques and joining techniques together	B29C 69/00
For layered tanks	B32B 27/00

# Special rules of classification

Specific fabrication process should be classified in <u>B29C</u> or <u>B32B</u>.

# **B60K 15/035**

# characterised by venting means

#### References

# Limiting references

This place does not cover:

Apparatus for adding fuel vapours drawn from engine fuel reservoir	F02M 25/08
--	------------

#### Informative references

Attention is drawn to the following places, which may be of interest for search:

Valves	<u>F16K</u>
Arrangements for preventing explosion of gas bottles	F17C 13/12

# B60K 15/03504

# {adapted to avoid loss of fuel or fuel vapour, e.g. with vapour recovery systems}

### References

# Limiting references

This place does not cover:

Adding fuel vapours drawn from engine fuel reservoir	F02M 25/08
Judging failure of purge control system	F02M 25/0809
Arrangement of valves controlling the admission of fuel vapour to an engine, e.g. valve being disposed between fuel tank or absorption canister and intake manifold	F02M 25/0836
Details of the absorption canister	F02M 25/0854
Details of the fuel vapour pipes or conduits	F02M 25/0872
Layout of the fuel vapour installation	F02M 25/089

# B60K 15/03519

# {Valve arrangements in the vent line}

### References

# Limiting references

This place does not cover:

Arrangement of valves controlling the admission of fuel vapour to an engine, e.g. valve being disposed between fuel tank or absorption canister and intake manifold	F02M 25/0836
Details of the fuel vapour pipes or conduits	F02M 25/0872
Layout of the fuel vapour installation	F02M 25/089

# B60K 15/04

# Tank inlets (<u>B60K 15/077</u> takes precedence)

### References

## Limiting references

This place does not cover:

With means modifying or controlling distribution or motion of fuel	B60K 15/077
Inlet and filling arrangements for urea tanks	F01N 2610/1413

#### Informative references

Attention is drawn to the following places, which may be of interest for search:

Filters rigidly mounted on reservoirs or tanks	B01D 35/027
Manufacturing process	B29C, B32B
Supplying fuel to vehicle	B60S 5/02
Arrangements for controlling, indicating registering quantity or price of liquid transferred	B67D 7/08

# B60K 15/0406

# {Filler caps for fuel tanks}

# **Definition statement**

This place covers:

Filler caps is the detachable/movable cap at the end of the inlet pipe.

# References

## Informative references

Closure caps for liquid coolant	F01P 11/0209

Sealing in general	F16J 15/00
--------------------	------------

# Special rules of classification

A flap/baffle/trap door inside of the pipe is not considered as been a filler cap and should be classified in  $\frac{860K}{15/04}$ 

# B60K 15/0409

# {Provided with a lock}

## References

#### Informative references

Attention is drawn to the following places, which may be of interest for search:

Lock in general	<u>E05B</u>
Electrically actuated locks	E05B 47/0001
For fuel inlet covers of vehicle	E05B 83/34

# **B60K 15/05**

### **Inlet covers**

#### **Definition statement**

This place covers:

Details of the inlet covers and inlet box

## References

#### Informative references

Superstructure sub-units with access opening having movable or removable closures	B62D 25/24
Superstructure sub-units with access or drainage openings having movable or removable closures	B62D 25/24
Lock in general	<u>E05B</u>
Electrically actuated locks	E05B 47/0001
For fuel inlet covers of vehicle	E05B 83/34
(for fuel inlet covers)	E05B 83/34
Hinges or pivots for doors in general	E05D 7/00

# **B60K 15/06**

# characterised by fuel reserve systems

### References

### Informative references

Attention is drawn to the following places, which may be of interest for search:

Filtering elements in the tanks	B01D 35/027
Fuel tanks specially adapted for motor cycles	B62J 35/00
Feeding apparatus for carburettors with multiple separate fuel tanks	F02M 37/0088
Mounting of pumps on fuel tank	F02M 37/103
The pump being installed in a sub tank	F02M 37/106
Apparatus for feeding liquid fuel to the carburettors with a main and auxiliary pump	F02M 37/18

# B60K 15/061

# {with level control}

#### References

#### Informative references

Attention is drawn to the following places, which may be of interest for search:

Controlling the feeding of liquid fuel from the tank to the carburettors	F02D 33/003
Devices of the fuel feeding system inside the tank other than pumps or filter	F02M 37/0082
Measuring liquid level	G01F 23/00

# B60K 15/063

# **Arrangement of tanks**

### **Definition statement**

This place covers:

In particular tanks having a specific position in the vehicle

#### References

#### Informative references

Arrangement of the urea tank in the vehicle	B60K 13/04
Understructure having a fluid storage compartment	B62D 21/16
Floor and bottom sub units of the superstructure of the vehicle	B62D 25/20
Urea Tank	F01N 2610/148
Engine working with a plurality of fuel	F02D 19/06

# **B60K 15/07**

# of gas tanks

#### References

#### Informative references

Attention is drawn to the following places, which may be of interest for search:

Mounting arrangements for vessels	F17C 13/08
,	· · · · · · · · · · · · · · · · · · ·

# B60K 15/073

# Tank construction specially adapted to the vehicle (<u>B60K 15/077</u> takes precedence)

#### **Definition statement**

This place covers:

Fuel container shape designed to fit framework

#### References

#### Informative references

Attention is drawn to the following places, which may be of interest for search:

Tanks specially adapted for motor cycles	B62J 35/00
Saddle tanks in feeding apparatus for the carburettors	F02M 37/0094

# B60K 15/077

with means modifying or controlling distribution or motion of fuel, e.g. to prevent noise, surge, splash or fuel starvation

#### **Definition statement**

This place covers:

Container including devices to influence the motion or distribution of the fuel, e.g. swirl pots or fuel level control between dual tanks.

#### References

#### Informative references

Anti-slosh devices in large containers	B65D 90/52
Details on the fuel return circuit	F02M 37/0052
Feeding by a liquid fuel driven jet pump	F02M 37/025
Submerged in fuel, e.g. in reservoir	F02M 37/10
Mounting pumps on fuel tanks	F02M 37/103
The pump being installed in a sub-tank	F02M 37/106
Feeding apparatus characterized by main and auxiliary pump	F02M 37/18

## B60K 15/10

# concerning gas-producing plants

#### **Definition statement**

This place covers:

Plants mounted in the vehicle and used for producing gas for the propulsion of the vehicle

#### References

#### Informative references

Attention is drawn to the following places, which may be of interest for search:

Electric vehicle using power supply from primary cells, secondary cells, or fuel cells	B60L 50/50
Combustion engine using plants for generating gaseous fuel from solid fuel.	F02B 43/08
Fuel cells	H01M 8/00
Fuel cells combines with other electrochemical generator	H01M 16/003

# **B60K 16/00**

Arrangements in connection with power supply of propulsion units in vehicles from forces of nature, e.g. sun or wind (electric propulsion with power supply from forces of nature, e.g. sun or wind <u>B60L 8/00</u>; marine propulsion by wind motors driving water-engaging propulsive elements <u>B63H 13/00</u>; wind motors specially adapted for installation on vehicles <u>F03D 9/32</u>)

#### References

# Limiting references

This place does not cover:

Electric vehicles with power supply from force of nature, e.g. wind, sun	B60L 8/00
Effecting propulsion by wind motors driving water-engaging propulsive elements	B63H 13/00
Wind motors specially adapted for installation on vehicles	F03D 9/32

#### Informative references

Rider propulsion of wheeled vehicle with additional power source comprising solar cells	B62M 6/85
- of buoyancy principle	F03B 17/04
Wind motors;	<u>F03D</u>
controlling	F03D 7/00
Alleged perpetua mobilia;	F03G 7/10
Circuit for charging battery comprising light sensitive cells	H02J 7/35

Arrangement or mounting of transmissions in vehicles (clutches per se, e.g. construction thereof, <u>F16D</u>; gearing per se, e.g. construction thereof, <u>F16H</u>)

#### **Definition statement**

This place covers:

This group is given only if there is a specific arrangement/montage of the transmission in the vehicle. The different elements of the transmission per see are classified elsewhere and should not be classified in <u>B60K 17/00</u> (<u>F16H</u> Gearings, <u>F16D</u> Clutches...). Even the connection between the elements is to be classified elsewhere in most of the case ( see for example <u>H02K 7/10</u> Structural association of electric machines with clutches, brakes, gears etc.)

#### References

#### Informative references

Attention is drawn to the following places, which may be of interest for search:

Control of transmission	B60K 23/00
Suspension for vehicle	<u>B60G</u>
Conjoin control of propulsion units	B60W 30/18
Steering of deflectable wheels	B62D 9/00
Steering non deflectable wheels by differentially driving ground engaging elements on opposite sides of the vehicle	B62D 11/02
Understructures	B62D 21/00
Endless track vehicles	B62D 55/00
Assembling motor vehicles by joining sub-units or components, the components being engines, clutches or transmissions, with respect to the body shell or other sub-units or components.	B62D 65/10
Combinations of engines with mechanical gearing	F02B 61/06
Clutches in general, e.g. construction thereof.	<u>F16D</u>
Suppression of vibrations	<u>F16F</u>
Gearing in general, e.g. construction thereof.	<u>F16H</u>

# B60K 17/02

# characterised by arrangement, location, or kind of clutch

#### References

#### Informative references

Braking elements acting on transmission parts	B60T 1/062
Control of drivelines clutches and change speed gearing speed in vehicles	B60W 10/02, B60W 10/10
Steering non deflectable wheels using brakes or clutches as main steering effecting means	B62D 11/08
Vehicles with variable number of ground engaging wheels	B62D 61/12

Clutches per se, e.g. construction thereof; Control of clutches	<u>F16D</u>
Clutches with interengaging parts	F16D 11/00
Friction clutches	F16D 13/00
Fluid actuated clutches	F16D 25/00
Magnetically actuated clutches	F16D 27/00
Automatic clutches	F16D 43/00

characterised by arrangement, location, or kind of gearing (electric equipment or propulsion of electrically-propelled vehicles <a href="mailto:B60L">B60L</a>)

#### References

# Limiting references

This place does not cover:

Hybrid vehicles	B60K 6/00
Transmission gearings specially adapted for hybrid vehicles	B60K 6/36
Relative disposition of components in hybrid propulsion (combustion engine and electromotor)	B60K 6/40
Architecture of the driveline in hybrid vehicles	B60K 6/50
Arrangement of propulsion on amphibious vehicle	B60F 3/0007
Combinations of mechanical gearings	F16H 37/00
Combinations of mechanical gearing with fluid gearing	F16H 47/00
Gearboxes, Mounting gearing therein	F16H 57/02
Support of transmission casing, e.g. torque arms, or attachment to other devices	F16H 57/025
Gearboxes using a combination of several standardised units	F16H 57/033
Lubrication / cooling of gearings	F16H 57/04

## B60K 17/043

{Transmission unit disposed in on near the vehicle wheel, or between the differential gear unit and the wheel}

## References

## Informative references

Motor arranged in or near the wheels	B60K 7/00
Suspension	<u>B60G</u>
Brake	<u>B60T</u>
Steering linkage	B62D 7/00

Structural association of electric machines with clutches brakes, gears, pulleys or mechanical starter	H02K 7/10
Association of electric motors with gears	H02K 7/116
Counter rotating rotors of electric machines	H02K 16/005

# Special rules of classification

Code for additional information <u>B60K 17/043</u> is systematically given for documents classified in group <u>B60K 7/00</u> having a transmission gear between motor and vehicle wheel.

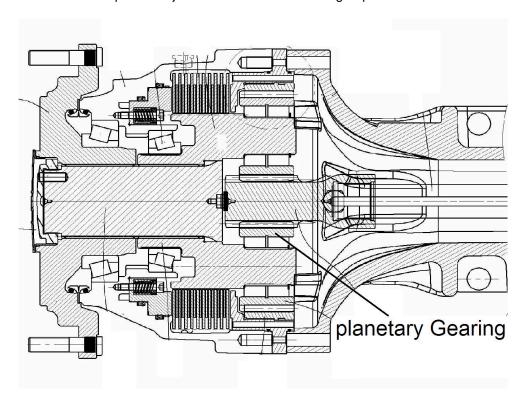
# B60K 17/046

# **{with planetary gearing having orbital motion}**

# **Definition statement**

This place covers:

Illustrative example of subject matter classified in this group:



## References

# Limiting references

This place does not cover:

Gearings with gears having orbital motion	F16H 1/00
Gearing with variable gear ratio using gear having orbital motion	F16H 3/44
Lubrication/cooling of planetary gearings	F16H 57/0482

# of change-speed gearing (B60K 17/10 - B60K 17/16 take precedence)

# References

# Limiting references

This place does not cover:

of fluid gearing	B60K 17/10
of differential gearing	B60K 17/16
Gearing with variable gear ratio	F16H 3/00

# B60K 17/10

# of fluid gearing (of fluid clutches **B60K 17/02**)

## References

# Limiting references

This place does not cover:

Fluid or electric gearing with a motor near the wheel	B60K 17/14
	1

## Informative references

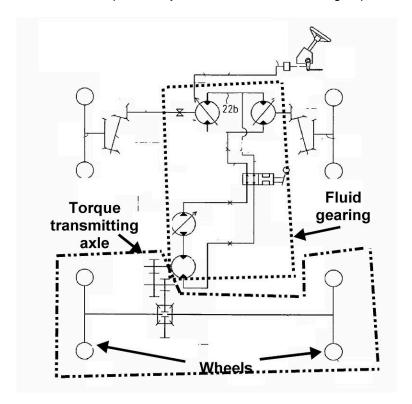
Pumps: positive displacement machines for liquids	<u>F04B</u>
Machines for liquids or pumps of rotary piston or oscillating piston type	<u>F04C</u>
Non positive displacement pumps	<u>F04D</u>
Pumping of fluid by direct contact of another fluid or by using inertia of fluid to be pumped	<u>F04F</u>
Rotary fluid gearing using pumps and motors of the volumetric type	F16H 39/00
Combinations of mechanical gearing with fluid clutches or gearings	F16H 47/00
Control of hydrostatic gearings	F16H 61/40

{Units comprising at least a part of the gearing and a torque-transmitting axle, e.g. transaxles (B60K 17/14 takes precedence)}

# **Definition statement**

This place covers:

Illustrative example of subject matter classified in this group.



# References

# Limiting references

This place does not cover:

The motor of fluid or electric gearing being disposed in or adjacent to	B60K 17/14
traction wheel	

# B60K 17/12

of electric gearing (of electrically-actuated clutches **B60K 17/02**)

# References

# Limiting references

This place does not cover:

Arrangement of electric propulsion units	B60K 1/00
Motors disposed in the wheels	B60K 7/00
Arrangement in the vehicle of electric actuated clutches.	B60K 17/02
Fluid or electric gearing with a motor near the wheel	B60K 17/14

Electric equipment or propulsion of electrically propelled vehicles	<u>B60L</u>
Electric device for safety purposes, monitoring variables on electric vehicles	B60L 3/00
Methods for controlling the speed/torque of electric vehicles	B60L 15/00
Electric propulsion with power supplied within the vehicle	B60L 50/00 - B60L 58/00
Conjoint control including the control of electric propulsion units	B60W 10/08
Electric control of combustion engine	F02D 11/10
Dynamo electric clutches or brakes	H02F49/00
Dynamo- Electric gears, i.e. dynamo electric means for transmitting mechanical power from a driving shaft to a driven shaft and comprising Structurally interrelated motor and generator parts	H02K 51/00

the motor of fluid or electric gearing being disposed in or adjacent to traction wheel (B60K 7/00 takes precedence)

# **Definition statement**

This place covers:

Electric or fluid gearing whereby the motor (electric or hydraulic) is disposed in or adjacent to the traction wheel. In these groups are in particular documents showing "electric or hydraulic differential".

#### References

# Limiting references

This place does not cover:

Arrangement of the motor in the wheel	B60K 7/00
Steering of non deflectable wheels using gearings with differential power outputs on opposite sides;the additional power being supplied hydraulically	B62D 11/10, B62D 11/18
Rotary fluid gearing using pumps and motors of the volumetric type	F16H 39/00

# Informative references

Attention is drawn to the following places, which may be of interest for search:

Hydraulic motors	<u>F03C</u>

# **Glossary of terms**

In this place, the following terms or expressions are used with the meaning indicated:

In, or adjacent to	there is one motor to drive one wheel (or one dual wheels). No
	differential therebetween.

# of differential gearing

## **Definition statement**

This place covers:

Arrangement of differential gearings in the vehicle.

# References

# Limiting references

This place does not cover:

Central differential for front and rear wheels driving	B60K 17/348, B60K 17/346
Mounting of ball or roller bearing, fixing them onto shaft or in housing	F16C 35/06
Universal joints	F16D 3/16
Differential gearing	F16H 48/00
Mechanical differentials gearings without member having orbital motion	F16H 48/12
Mounting or installation of gears in the gearbox casing	F16H 57/023
Housing for gearboxes with means for reducing vibrations	F16H 57/028
Gearboxes for accommodating differential gearings	F16H 57/037
Cooling/lubrication of differential gearings	F16H 57/0483
Electric motor structurally associated with gears	H02K 7/116

#### Informative references

Attention is drawn to the following places, which may be of interest for search:

Gearings per se	<u>F16H</u>
-----------------	-------------

# **Glossary of terms**

In this place, the following terms or expressions are used with the meaning indicated:

	rigid casings comprising wheel drive shafts, bearings therefore and a differential, e.g. casing made of pressed sheet metal (see also axle units <a href="Moore B60B-35/00">B60B-35/00</a> , gearboxes with integrated axle drive).
Differential gearing	Differential or means having the same function

# B60K 17/165

{provided between independent half axles (<u>B60K 17/18</u>, <u>B60K 17/20</u> take precedence)}

#### **Definition statement**

This place covers:

More the arrangement of such a differential in the vehicle

# References

# Limiting references

This place does not cover:

Arrangement or mounting of transmissions in vehicles in which the differential movement is obtained by resilient means	B60K 17/18
Arrangement or mounting of transmissions in vehicles in which the differential movement is limited	B60K 17/20
Steering deflectable wheels with means for differentially distributing power on the deflectable wheels during cornering	B62D 9/00
Arrangement for suppressing or influencing the differential action, e.g. locking devices	F16H 48/20

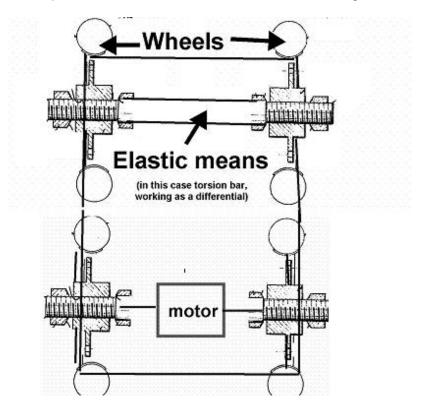
# **B60K 17/18**

# {in which the differential movement is obtained by resilient means}

## **Definition statement**

This place covers:

Arrangement in the vehicle of differential means, whereby the difference of rotation speed between the two output shafts of the differential means is obtained using resilient means.



# {in which the differential movement is limited}

## References

# Limiting references

This place does not cover:

The transfer gear being a differential gear	B60K 17/346
Arrangement of control for differentials	B60K 23/04
Combinations of mechanical gearing having orbital motion with fluid clutches	F16H 47/08
Arrangement for suppressing or influencing the differential action, e.g. locking devices	F16H 48/20

#### Informative references

Attention is drawn to the following places, which may be of interest for search:

Differentials with electric motor for torque vectoring per se	F16H 48/36
---	------------

# **B60K 17/22**

# characterised by arrangement, location, or type of main drive shafting, e.g. cardan shaft

#### References

#### Informative references

Attention is drawn to the following places, which may be of interest for search:

Torque transmitting axles for the wheels	B60B 35/12
Shafts	F16C
Shaft, axle	F16C 3/00
Bearings of crankshafts or connecting rod in general	F16C 9/00
Elastic or yielding bearings for exclusively rotary movement	F16C 27/00
Couplings fro transmitting rotation	<u>F16D</u>
Suppression of vibration	F16F 15/00

# **B60K 17/26**

# characterised by arrangement, location, of type of freewheel device

#### References

#### Informative references

Arrangement of control for freewheels	B60K 23/06
Freewheels or freewheel clutches per see	F16D 41/00

Informative references

Automatic clutches actuated entirely mechanically	F16D 43/02
Differential gearings without members having orbital motion	F16H 48/12

# **B60K 17/28**

# characterised by arrangement, location, or type of power take-off

## **Definition statement**

This place covers:

Gearings comprising a power take off, which is for "extern" devices and not for other part of the vehicle like alternator, pump, fan for motor cooling etc.

## References

# Limiting references

This place does not cover:

Auxiliary drives from the transmission power take off (for example if the document describes a connection between the power take off shaft and the driven device	B60K 25/06
"Clutch-brake combinations" if it concerns the connection/disconnection of the power take off	F16D 67/02

## Informative references

Attention is drawn to the following places, which may be of interest for search:

Auxiliary drives from the transmission power take-off if for example it is a connection between the power take-off shaft and the driven device	B60K 25/06
Tractors	B62D 49/00
Clutch-brake combinations if it concerns the connection disconnection of the power take off	F16D, F16D 67/02
Combination of mechanical gearing with fluid clutches or fluid gearings	F16H 47/00

# B60K 17/30

# the ultimate propulsive elements, e.g. ground wheels, being steerable

## References

#### Informative references

Motor disposed in the wheels	B60K 7/00
Steering controls, i.e. means for initiating a change of direction of the vehicle	B62D 1/00
Steering linkage, Stub axles or their mounting	B62D 7/00
Steering knuckles; king pins	B62D 7/18
Universal joints	F16D 3/16

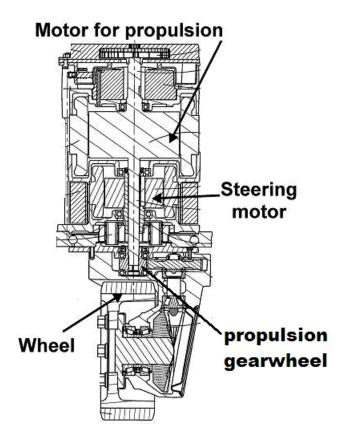
# {with a gearwheel on the steering knuckle or kingpin axis}

## **Definition statement**

This place covers:

The ultimate propulsive element is steerable and the propulsive gearwheel being located on the steering knuckle or arranged in line with the kingpin axis.

Illustrative example of subject matter classified in this group:



# References

# Informative references

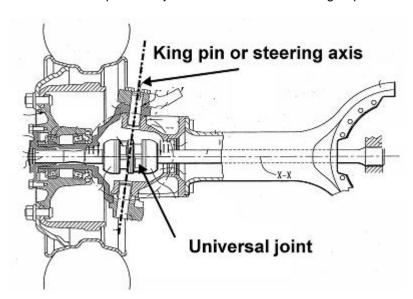
Device for lifting or lowering bulky or heavy goods for loading and	B66F 9/00
unloading purposes	

# {with a universal joint in the axis of the steering knuckle}

# **Definition statement**

This place covers:

Illustrative example of subject matter classified in this group.

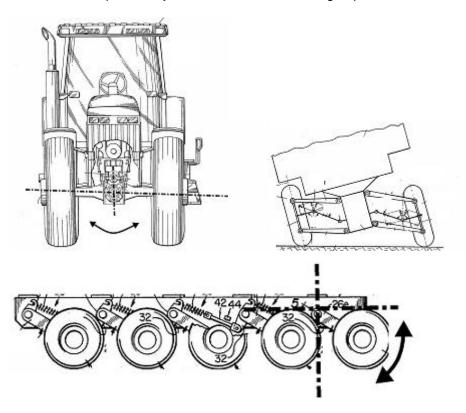


the ultimate propulsive elements, e.g. ground wheels, being rockable about a horizontal pivot

# **Definition statement**

This place covers:

Illustrative example of subject matter classified in this group.



# References

# Informative references

Suspensions	<u>B60G</u>
Vehicles with more than four wheels	B62D 61/10

for driving both front and rear wheels, e.g. four wheel drive vehicles (arrangement or mounting of control devices for changing number of driven wheels <u>B60K 23/08</u>)

#### **Definition statement**

This place covers:

in this particular case, all four wheel transmissions per see are classified in these groups and not only the arrangement in the vehicle.

#### References

#### Informative references

Attention is drawn to the following places, which may be of interest for search:

Arrangement of control devices for changing the number of driven wheels	B60K 23/08
---	------------

# B60K 17/342

having a longitudinal, endless element, e.g. belt or chain, for transmitting drive to wheels

## References

#### Informative references

Attention is drawn to the following places, which may be of interest for search:

Arrangement of propulsion means on amphibious vehicles	B60F 3/0007
Vehicles with more than four wheels	B62D 61/10

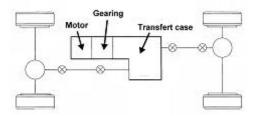
# B60K 17/344

# having a transfer gear

#### **Definition statement**

This place covers:

Illustrative example of subject matter classified in this group.



# References

# Limiting references

This place does not cover:

Cooling or lubrication of gearing	F16H 57/04

## Informative references

Attention is drawn to the following places, which may be of interest for search:

Clutches <u>F16D</u>
----------------------

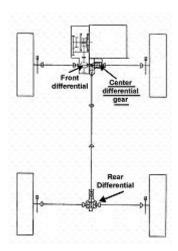
# B60K 17/346

# the transfer gear being a differential gear

# **Definition statement**

This place covers:

Illustrative example of subject matter classified in this group.



#### References

## Informative references

Combinations of mechanical gearings with differential gearings and a plurality of driven shafts and one input shaft	<u>F16H 37/0813</u>
Differential gearings per se	F16H 48/00
Cooling lubrication of differentials	F16H 57/0483

# {with means for changing distribution of torque between front and rear wheels}

#### **Definition statement**

This place covers:

Transfer gears using for example clutches or differentials with a locking device. The locking device or other means for changing distribution of torque are arranged inside the transfer gear box.

#### References

#### Informative references

Attention is drawn to the following places, which may be of interest for search:

Arrangement of control devices for varying the torque distribution between the driven axles	B60K 23/0808
Arrangements for regulating the brake forces specially adapted for four- wheel drive vehicles	B60T 8/1769
Arrangements for suppressing or influencing the differential action per se	F16H 48/20

# **Glossary of terms**

In this place, the following terms or expressions are used with the meaning indicated:

with	inside of the transfer gear box

## B60K 17/3465

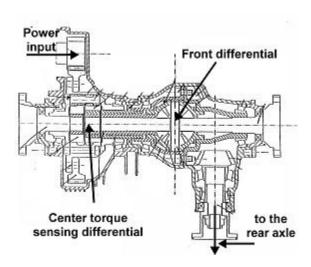
# {self-actuated means, e.g. differential locked automatically by difference of speed}

## **Definition statement**

This place covers:

Using typically viscous couplings (difference of speed) or torque sensing differentials arranged inside the transfer gear box.

Illustrative example:

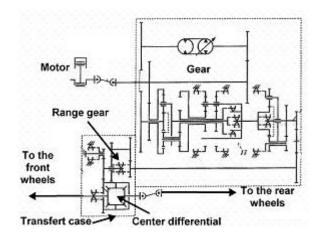


# {combined with a change speed gearing, e.g. range gear}

## **Definition statement**

This place covers:

Illustrative example of subject matter classified in this group.



#### References

#### Informative references

Attention is drawn to the following places, which may be of interest for search:

Toothed googless with veriable goog getic and having an orbital metics	E4CLL 2/44
Toothed gearings with variable gear ratio and having an orbital motion	F16H 3/44

# B60K 17/348

having differential means for driving one set of wheels, e.g. the front, at one speed and the other set, e.g. the rear, at a different speed (<u>B60K 17/346</u> takes precedence)

## References

#### Limiting references

This place does not cover:

Having a transfer gear	B60K 17/344
The transfer gear being a differential gear	B60K 17/346

#### Informative references

Arrangement of control devices for varying the torque distribution	B60K 23/0808
between the driven wheels	

# **Glossary of terms**

In this place, the following terms or expressions are used with the meaning indicated:

Differential means	means which permit the front and the rear axles to rotate at
	different speed like for example: clutches, viscous connecting
	means

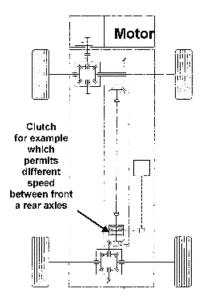
# B60K 17/35

including arrangements for suppressing or influencing the power transfer, e.g. viscous clutches (differential gearing with locking devices {F16H 48/20})

## **Definition statement**

This place covers:

Illustrative example of subject matter classified in this group.



## References

## Limiting references

This place does not cover:

Having a transfer gear	B60K 17/344
Transfer gear with means for changing the distribution of torque between front and rear wheels	B60K 17/3462

#### Informative references

Arrangement of control devices for varying the torque distribution between the driven axles	B60K 23/0808
Clutches	<u>F16D</u>
Arrangements for suppressing or influencing the differential action per se	F16H 48/20

# {with self-actuated means, e.g. by difference of speed}

## **Definition statement**

This place covers:

Front and rear wheel driven vehicle comprising a particular self actuated arrangement for influencing the power transfert between the front and the rear wheels

# References

# Limiting references

This place does not cover:

Transfer gear with self actuating means for changing the distribution of	B60K 17/3465
torque between rear and front wheels	

# **Glossary of terms**

In this place, the following terms or expressions are used with the meaning indicated:

Self actuated	without using an external command. For example: one way clutch,
	viscous clutch

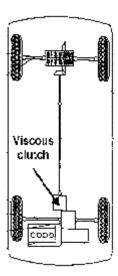
# B60K 17/351

# {comprising a viscous clutch}

## **Definition statement**

This place covers:

Illustrative example of subject matter classified in this group.



## References

# Limiting references

This place does not cover:

Transfer case having self actuated means (if for example the viscous	B60K 17/3465
clutch is in the transfer case housing)	

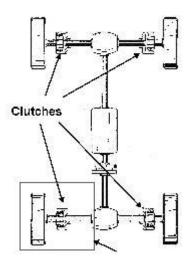
# B60K 17/3515

# {with a clutch adjacent to traction wheel, e.g. automatic wheel hub}

# **Definition statement**

This place covers:

Illustrative example of subject matter classified in this group.



A driven wheel can be coupled independently.

## References

## Informative references

Attention is drawn to the following places, which may be of interest for search:

Clutches <u>F16D</u>
----------------------

# **Glossary of terms**

In this place, the following terms or expressions are used with the meaning indicated:

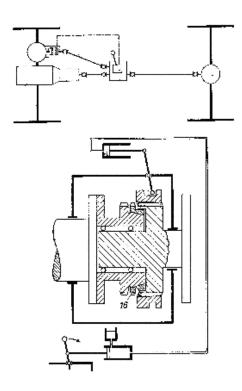
Adjacent	between the wheel and the differential housing

# {manually operated}

# **Definition statement**

This place covers:

Illustrative example of subject matter classified in this group.



## References

# Informative references

Attention is drawn to the following places, which may be of interest for search:

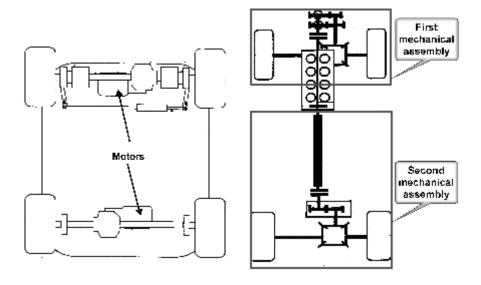
G05G 9/08

having separate mechanical assemblies for transmitting drive to the front or to the rear wheels or set of wheels

# **Definition statement**

This place covers:

Illustrative examples of subject matter classified in this group.



# References

# Informative references

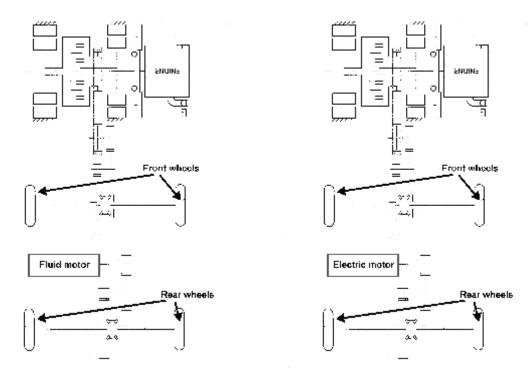
Hybrid vehicles comprising electric and combustion engines	B60K 6/20
Hybrid vehicles driving a plurality of drive axles e.g. four wheel drive	B60K 6/52
Conjoin control including the control of driveline clutches	B60W 10/02
Conjoin control including the control of propulsion units	B60W 10/04
Conjoin control for hybrid vehicle characterized by a method for conjointly controlling different sub units	B60W 20/00

having fluid or electric motor, for driving one or more wheels (disposition of motor in, or adjacent to, traction wheel  $\frac{860 \text{ K}}{700}$ )

## **Definition statement**

This place covers:

The transmissions which comprise a main assembly for transmitting power and furthermore a fluid or electric motor(s) for driving one or more wheels. Examples:



# References

# Informative references

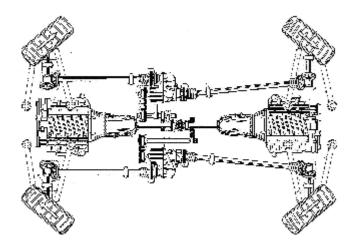
Prime movers comprising combustion engines and mechanical or fluid energy storing means	<u>B60K 6/08</u>
Hybrid vehicles comprising electric and combustion engines	B60K 6/20
Hybrid vehicles driving a plurality of drive axles, e.g. with four wheel drive	B60K 6/52
Conjoin control including the control of driveline clutches	B60W 10/02
Conjoin control including the control of propulsion units	B60W 10/04
Conjoin control for hybrid vehicle characterized by a method for conjointly controlling different sub units	B60W 20/00

# {all driven wheels being steerable}

## **Definition statement**

This place covers:

Illustrative example of subject matter classified in this group.



# References

## Informative references

Attention is drawn to the following places, which may be of interest for search:

Steering for trailer for centrally pivoted axles	B62D 13/00
Vehicles with more than four wheels	B62D 61/10

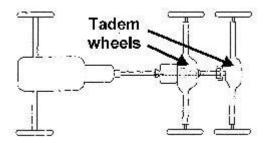
# **B60K 17/36**

# for driving tandem wheels

# **Definition statement**

This place covers:

Illustrative example of subject matter classified in this group.



#### References

# Informative references

Attention is drawn to the following places, which may be of interest for search:

Tractors comprising traction increasing arrangements	B62D 49/0621
Vehicles with more than four wheels	B62D 61/10

# **B60K 20/00**

Arrangement or mounting of change-speed gearing control devices in vehicles (movable cabs having special adaptations of vehicle control devices B62D 33/06; such control devices per se F16H)

#### **Definition statement**

This place covers:

The arrangement in the vehicle of the change speed gearing control devices. The change speed control device per see is not classified here (but in <u>F16H 59/02</u>).

#### References

## Limiting references

This place does not cover:

Selector apparatus per se	<u>F16H 59/02</u>
---------------------------	-------------------

#### Informative references

Attention is drawn to the following places, which may be of interest for search:

Control functions within change-speed-gearin	F16H 61/00
Controlling members for hand actuation per se, e.g. knobs, handles.	G05G 1/04, G05G 1/08

# **B60K 20/02**

# of initiating means (control mechanisms in general G05G)

#### **Definition statement**

This place covers:

Only the arrangement or mounting in the vehicle. The change speed gearing control devices per se are classified in F16H 59/00.

#### References

# Limiting references

This place does not cover:

Control inputs to change speed-, or reversings- gearings	F16H 59/00
Selector apparatus	F16H 59/02
Selector apparatus for automatic transmissions (tiptronic)	F16H 59/0204

Limiting references

Selector apparatus with means for suppression of vibrations or reduction of noise	F16H 59/0208
Constructional features of the selector lever, e.g. grip parts, mounting or manufacturing	F16H 59/0278
Ratio selector apparatus	F16H 59/04
Consisting of electrical switches or sensors	F16H 59/044

#### Informative references

Attention is drawn to the following places, which may be of interest for search:

Adaptation for additional use of the arm-rests of vehicle seats	B60N 2/79
Adaptation of the arm-rests of vehicle seats for electrical control, e.g. by using switches	B60N 2/797
Control mechanism in general	<u>G05G</u>

# **B60K 23/00**

Arrangement or mounting of control devices for vehicle transmissions, or parts thereof, not otherwise provided for (movable cabs having special adaptations of vehicle control devices <u>B62D 33/06</u>; such control devices per se <u>F16D</u>, <u>F16H</u>)

#### **Definition statement**

This place covers:

- Driver input members for controlling the main clutch comprising arrangements and mountings of pedals or paddles, clutch actuator transmission means of mechanical, electrical or hydraulic type and mounting of final actuators in the vehicle
- Arrangements and mountings of automated clutch actuators using e.g. mechanical, electromechanical or hydraulic means
- Driver input members for controlling differential gearings comprising arrangements and mountings of levers, pedals or switches to lock a differential or to modify torque or speed distribution
- · Manual or automatic actuating means for locking or opening a freewheel device
- Manual or automatic actuating means for switching from two to four wheel drive
- Automatic controllers for varying the torque distribution between axles, e.g. between the front and the rear wheels

## Relationships with other classification places

<u>B60K 23/00</u> concerns the mountings or arrangements of control units related to a particular sub-unit not otherwise provided for in <u>B60K</u>.

The arrangements and mounting of input devices for change speed gearing are classified in B60K 20/00.

The arrangements and mounting of input devices for propulsion units are classified in B60K 26/00.

Vehicle drive control systems in general that are used for conjoint control and not related to a particular sub-unit are classified in <u>B60W 30/00</u>.

Arrangement or mounting of gearings for driving both front and rear wheels B60K 17/34

#### References

#### Limiting references

This place does not cover:

Control systems for conjoint control of vehicle sub-units of different type or different function comprising clutch units	B60W 10/02
Propulsion control with common controlling member for different functions, e.g. conjoint engine and clutch control member	B60W 30/18181
Movable cabs having special adaptations for vehicle control devices	B62D 33/073

#### Informative references

Attention is drawn to the following places, which may be of interest for search:

Arrangements and mounting of clutches in vehicles	B60K 17/02
Arrangements and mounting of differentials in vehicles	B60K 17/16
Arrangements and mounting of freewheels in vehicles	B60K 17/26
Fluid actuated clutches	F16D 25/00
Freewheel clutches in general	F16D 41/00
Control devices for clutches per se	F16D 48/00
Control devices for change speed gearings per se	F16H 61/00
Control of hydrostatic transmissions	F16H 61/40
Controlling members actuated by hand in general	G05G 1/04, G05G 1/08
Controlling members actuated by foot in general	G05G 1/30

# Special rules of classification

Use of the Indexing Code scheme is mandatory. When classifying in group  $\underline{B60K\ 23/00}$  classification must also be made in groups  $\underline{B60K\ 23/00} - \underline{B60K\ 2023/0841}$  for special features of clutch control, in  $\underline{B60Y\ 2400/00}$  for special features in general and in  $\underline{B60Y\ 2300/00}$  in order to identify the purpose and in  $\underline{B60W\ 10/00}$  for controlled sub-units and in  $\underline{B60W\ 2510/00}$  -  $\underline{B60W\ 2530/213}$  for controller input parameters and  $\underline{B60W\ 2710/00}$  -  $\underline{B60W\ 2720/406}$  for output target values.

# B60K 25/00

Auxiliary drives (<u>B60K 16/00</u> takes precedence; arrangements of tyre-inflating pumps mounted on vehicles <u>B60C 23/10</u>; driving tyre-inflating pumps <u>B60C</u>; driving engine auxiliaries <u>F02B</u>)

# **Definition statement**

This place covers:

Drives for auxiliaries, including input power source, transmission and auxiliary output

The driving power source is determinant for the subgroup and is either:

- directly from an engine shaft: B60K 25/02
- from static or dynamic pressure or vacuum, developed by the engine: B60K 25/04
- from a transmission power take-off, PTO shaft: B60K 25/06
- from a ground wheel, e.g. engaging the wheel tread or rim: B60K 25/08
- directly from oscillating movements due to vehicle running motion: <u>B60K 25/10</u>

**Definition statement** 

The drives are of any transmission type: belts, chains, gear trains, hydrostatic transmissions or electric transmissions using alternators/motors connected to a battery:

- · Auxiliary are all kind of vehicle auxiliaries as:
- · Pumps for steering servos
- · Pumps for any hydraulic actuators for onboard implements
- · Compressors for air conditioning
- Vacuum pumps for braking assistance
- · Alternators or generators

# Relationships with other classification places

<u>B60K 25/00</u> concerns the mountings of auxiliary drives; the control of the auxiliary units is classified in the subclasses related to the particular auxiliary unit, as for example air conditioning.

The generator/motors drivingly connected to the engine crankshaft and driving also the vehicle are classified in subgroup B60K 6/485 for electric motor assisted hybrid vehicles.

#### References

# Limiting references

This place does not cover:

Auxiliaries driven by force of nature, e.g. wind, solar panels	B60K 16/00
Drives for power-take-off, e.g. PTO shafts	B60K 17/28
Arrangements for driving tyre-inflating pumps mounted on vehicles	B60C 23/10
Engine accessories drives, e.g. inlet air compressors, camshafts, cooling	F02D67/00
fans, water pumps or engine oil pumps	

#### Informative references

Attention is drawn to the following places, which may be of interest for search:

Driving arrangements for vehicle air-conditioning systems	B60H 1/00421
Arrangements of pumps or compressors for control devices of brake systems	B60T 17/02
Pumps for power assisted steering	B62D 5/063

## Special rules of classification

When classifying in group <u>B60K 25/00</u> classification can also be made in codes for additional information:

- in B60K 25/00 B60K 25/10 for additional information,
- in B60Y 2400/00 for special features in general,
- in B60Y 2200/00 for the vehicle types
- in B60Y 2300/00 in order to identify the purpose
- in B60W 10/00 for the type of controlled particular sub-unit, and further
- in <u>B60W 2510/00</u> <u>B60W 2530/213</u> for controller input parameters and in <u>B60W 2710/00</u> <u>B60W 2720/406</u> for output target values.

#### **B60K 26/00**

# Arrangements or mounting of propulsion unit control devices in vehicles

#### **Definition statement**

This place covers:

- Driver input members for controlling the propulsion unit, prime mowers comprising arrangements and mountings of accelerator pedals or paddles,
- Throttle or fuel injection actuator transmission means of mechanical, electrical or hydraulic type and mounting of control input devices in the vehicle
- Arrangements and mountings of automatised actuators using actuating means e.g. electromechanical or hydraulic, secondary throttles and drive by wire engine controls
- Driver input members for controlling electric drive motors in electric vehicles
- Haptic driver feedback in pedal or increasing pedal force in case of dangerous driving conditions
- Electrical transmission means between accelerator pedals and propulsion units

# Relationships with other classification places

B60K 26/00 concerns the mountings of control units related to propulsion units of vehicles.

The operator initiation means for internal combustion engines control in general are classified in F02D 11/00.

The arrangements and mounting of clutch control input devices, e.g. arrangement or mounting of pedals for clutches are classified in <u>B60K 23/00</u>.

Vehicle drive control systems in general that are used for conjoint control and not related to a particular sub-unit are classified in B60W 30/00.

#### References

#### Limiting references

This place does not cover:

Human control setting devices for electrically propelled vehicles	B60L 15/00
Control systems for hybrid vehicles	B60W 20/00
Movable cabs having special adaptations of vehicle control devices	B62D 33/073
Electric control of engine combustible supply	F02D 41/00
Starting and stopping engine by driver	F02N 11/0822

#### Informative references

Propulsion control with common controlling member for different functions, e.g. common control member for engine and brake control	B60W 30/18181
Control devices for engines by operator per se	F02D 11/00
Accelerator pedal transfer functions to engine controllers	F02D 11/105
Control of tactile feedback to the driver	F02N 11/0822
Control of hydrostatic transmissions, inching pedals	F16H 59/06, F16H 61/40
Controlling members actuated by hand in general	G05G 1/04, G05G 1/08
Controlling members by foot in general	G05G 1/30

# Special rules of classification

Use of the Indexing Code scheme is mandatory. When classifying in group  $\underline{B60K\ 26/00}$  classification must also be made in groups  $\underline{B60K\ 26/00}$  for additional features of accelerator, in  $\underline{B60Y\ 2400/00}$  for special features in general, in  $\underline{B60Y\ 2300/00}$  in order to identify the purpose and in  $\underline{B60W\ 10/00}$  for the multiple controlled sub-units and in  $\underline{B60W\ 2510/00}$  - $\underline{B60W\ 2530/213}$  for controller input parameters and  $\underline{B60W\ 2710/00}$  -  $\underline{B60W\ 2720/406}$  for the output target values.

## **B60K 28/00**

Safety devices for propulsion-unit control, specially adapted for, or arranged in, vehicles, e.g. preventing fuel supply or ignition in the event of potentially dangerous conditions (for electrically-propelled vehicles B60L 3/00; road vehicle drive control systems for purposes not related to the control of a particular sub-unit B60W 30/00; drive control systems specially adapted for autonomous road vehicles B60W 60/00)

#### **Definition statement**

This place covers:

The arrangements and mountings of safety systems responsive to:

- · conditions relating to the driver, as presence or incapacity
- conditions relating to the vehicle, as doors or cargo
- skidding of the wheels

for inhibiting the vehicle driving connection by acting on a single particular sub-unit:

- · cutting ignition or fuel supply
- switching off the battery
- reducing engine torque
- opening a clutch or other driving connection
- · sending a signal to the exterior

## Relationships with other classification places

<u>B60K 28/00</u> is the place where the layout and arrangement of safety systems will be classified. The conjoint control of these systems will be classified in subclass <u>B60W 10/00</u> for the type of the controlled unit with additional classification symbol in <u>B60W 30/00</u> for the purpose. Combustion engine features per se are classified in the relevant subclasses <u>F02B</u>, <u>F02D</u>, <u>F02N</u>. Transmission or clutch features per se are classified in the relevant subclasses <u>F16H</u> or <u>F16D</u>.

# References

#### Limiting references

This place does not cover:

Devices on electrically-propelled vehicles for safety purposes	B60L 3/00
Road vehicle drive control systems for purposes not related to the control of a particular sub-unit	B60W 30/00
Propulsion control with conjoint control of two or more sub-units for wheel slip	B60W 30/18172
Drive control systems specially adapted for autonomous road vehicles	B60W 60/00

#### Informative references

Attention is drawn to the following places, which may be of interest for search:

Control of airbags or occupant passive safety systems	B60R 21/01
Brake control systems for vehicle drive stability control of vehicle	B60T 8/1755
Arrangements responsive to a speed conditions for adjusting wheel braking force	B60T 8/32
Driving stability by controlling multiple propulsion units	B60W 30/02
Active safety systems predicting or avoiding probable or impending collision by taking automatic action	B60W 30/08
Means for informing the driver, warning the driver or prompting a driver intervention	B60W 50/08
Limiting control by the driver depending on vehicle state, e.g. interlocking means for the control input for preventing unsafe operation	B60W 50/12
Preventing wheel slippage by reducing power in rail vehicles	B61C 15/00
Alarms for ensuring the safety of persons, anti-dozing alarms	G08B 21/00

## Special rules of classification

Use of the Indexing Code scheme is mandatory. When classifying in group  $\underline{B60K\ 28/00}$  classification must also be made in groups  $\underline{B60K\ 28/00} - \underline{B60K\ 2028/003}$  for additional features of safety control, in  $\underline{B60Y\ 2400/00}$  for special features in general, in  $\underline{B60Y\ 2300/00}$  in order to identify the purpose and in  $\underline{B60W\ 10/00}$  for multiple particular sub-units and in  $\underline{B60W\ 2510/00} - \underline{B60W\ 2530/213}$  for controller input parameters and in  $\underline{B60W\ 2710/00} - \underline{B60W\ 2720/406}$  for the output target values.

#### B60K 31/00

Vehicle fittings, acting on a single sub-unit only, for automatically controlling vehicle speed, i.e. preventing speed from exceeding an arbitrarily established velocity or maintaining speed at a particular velocity, as selected by the vehicle operator (fittings acting on two or more sub-units B60W 30/14; speedometers G01P; systems or devices for controlling speed in general G05D 13/00 {; in traffic anti-collision system for road vehicles G08G 1/16})

#### **Definition statement**

This place covers:

- Control systems for cruise control or speed limiting control of any particular single vehicle sub-unit.
- Control systems of a single vehicle sub-unit for Adaptive Cruise Control (ACC) or for controlling distance between vehicles, in particular distance from host vehicle to the preceding vehicle.
- Driver inputs to the cruise control systems comprising switches or levers for setting a target or reference vehicle speed
- Control methods for controlling a single sub-unit or algorithms therefore for:
- · selecting a target vehicle,
- · detecting a distance and/or a speed of a target vehicle and
- · comparing to a reference distance,
- · setting or adapting the reference distance according to driving conditions,
- - releasing or inhibiting the speed control for example in case of brake pedal actuation and
- resuming the speed control
- Servomechanisms of electric, hydraulic or mechanical type to regulate the vehicle speed

**Definition statement** 

- Target outputs (analogue or digital) to the controller of a particular sub-unit to regulate a vehicle speed
- Interactions with the driver, displaying target speeds, warning in case of excessive speeds

# Relationships with other classification places

<u>B60K 31/00</u> concerns the vehicle speed controls related to a particular sub-unit, as for example engine or electrical drive motor or brakes, if the invention concerns a cruise control by acting on two or more sub-units as for example engine and brakes than it is classified in <u>B60W 30/14</u> which is the application-oriented place covering vehicle drive control systems in general that are not related to a particular sub-unit or used for conjoint control

Detecting means in general (e.g. ultrasonic radars  $\underline{\text{G01S 7/00}}$ , TV cameras  $\underline{\text{H04N}}$ , rear view cameras  $\underline{\text{B60R 1/00}}$ , image processing, or measuring means) are covered by the classes  $\underline{\text{G01}}$ ,  $\underline{\text{G06}}$  or  $\underline{\text{H04}}$  and their appropriate subclasses.

Human-computer interfaces, e.g. Keyboards G06F 3/00

Displays in general are classified in B60K 35/22.

Driver warnings in general are classified in <u>B60W 50/08</u>.

#### References

### Limiting references

This place does not cover:

Control systems for conjoint control of vehicle sub-units of different type or different function.	B60W 10/00
Cruise control systems using conjoint control of two or more vehicle sub- units of different type or different function	B60W 30/14
Estimations or calculations of driving parameters for road vehicle drive systems that are used for purposes of cruise control.	B60W 40/00

## Informative references

Controlling combustion engines, such controlling being peculiar to the devices driven thereby, the devices being other than parts or accessories essential to engine operation, e.g. controlling of engines by signals external thereto	F02D 29/00
Electrical control of engine fuel injection	F02D 41/00
Control of hydrostatic transmissions for achieving a target output speed	F16H 61/47
Measuring linear, angular speeds, acceleration or deceleration	<u>G01P</u>
Systems for controlling position, course, altitude, or attitude of land, water, air, or space vehicles	G05D 1/00
Systems or devices for controlling speed in general, i.e. prime mower speed control	G05D 13/00
Traffic control systems i.e. systems transmitting information to a plurality of vehicles simultaneously in order to co-ordinate the flow of vehicles or systems controlling platoons of vehicles	G08G 1/00
Anti-collision systems	G08G 1/16

# Special rules of classification

Use of the Indexing Code scheme is mandatory. When classifying in group  $\underline{B60K\ 31/00}$  classification must also be made in groups  $\underline{B60K\ 31/00}$  -  $\underline{B60K\ 31/185}$  for additional features of cruise control, in  $\underline{B60Y\ 2400/00}$  for special features in general, in  $\underline{B60Y\ 2300/00}$  in order to identify the purpose and in  $\underline{B60W\ 10/00}$  for the controlled sub-units and in  $\underline{B60W\ 2510/00}$  -  $\underline{B60W\ 2530/213}$  for controller input parameters and in  $\underline{B60W\ 2710/00}$  -  $\underline{B60W\ 2720/406}$  for the output target values.

## B60K 35/00

# Instruments specially adapted for vehicles; Arrangement of instruments in or on vehicles

#### **Definition statement**

This place covers:

Arrangements of instruments for and aspects of display of information in a vehicle. The main group is in particular directed to all instruments located in the dashboard (and surrounding areas like windscreen or centre console) indicating information to the driver or passengers.

This main group covers all instruments that are in a vehicle dashboard if they are defined by particular aspects in their relation to the vehicle dashboard (e.g. the way they are mounted) or at least to control or indicate vehicle functions.

# Relationships with other classification places

This group covers vehicle instruments, as well as their details or auxiliary aspects such as controlling, data transfer or information handling concerning vehicle functions.

This group does not cover details or auxiliary aspects relating to non-vehicle functions, unless the instruments are specially adapted for their use in a vehicle.

B60K 37/00 is directed to dashboards as such.

Whilst <u>B60K 35/00</u> is directed to the adaptation of instruments in a dashboard, <u>B62D 25/14</u> is related to the (internal) structure of the dashboard itself and to dashboards as superstructure sub units (e.g. dashboard structure, fixation).

Whilst <u>B60K 35/00</u> is directed to the adaptation of vehicle instruments to the dashboard, <u>B60R 11/00</u> is directed to mounting of electronic devices to dashboard (see in particular <u>B60R 2011/0005</u>).

#### References

#### Informative references

Indicating over speed	B60K 31/00
Monitoring tyres	B60C 23/00
Display devices for vehicle air conditioning	B60H 1/00985
Arrangements or adaptations of lighting devices for vehicle interior	B60Q 3/00
Lighting for dashboard	B60Q 3/10
Arrangements for holding or mounting of radio sets, television sets, telephones or the like; Arrangement of controls thereof	B60R 11/02
Adaptations on rotatable parts of the steering wheel for accommodation of switches	B62D 1/046

Dashboard as superstructure	B62D 25/14
Arrangements or adaptations of instruments in aircraft	B64D 43/00
Measuring distances	<u>G01C</u>
Navigation	G01C 21/00
Devices specially adapted for navigation in a road network	G01C 21/26
Measuring combinations of speed and distance	G01C 23/00
Indicating measures values (analogue or digital)	G01D 7/00
Components of measuring arrangements	G01D 11/00
Components of indicators	G01D 13/00
Engine indicators	<u>G01L</u>
Measuring speed or acceleration	<u>G01P</u>
Head-up displays [HUD]	G02B 27/01
Input of data to computer	G06F 3/00
User interface programs, e.g. command shells, help systems, UIMS (interface arrangement	G06F 9/451
Remote windowing systems, e.g. X-windows; Or window cell phone displayed in vehicle display	G06F 9/452
Taximeters	G07B 13/00
Toll collection	G07B 15/00
Registering or indicating the working of vehicles	G07C 5/00
Traffic control systems for vehicles	G08G 1/00
Indicating arrangements for variable information in which the information is built-up on a support by selection or combination of individual elements	G09F 9/00
Mobile visual advertising	G09F 21/00
Accumulators combined with arrangements for measuring, testing or indicating the condition of cells, e.g. batteries with indicators	H01M 10/48
(Radio) receivers to be used in vehicles	H04B 1/082
Arrangements for broadcast, e.g. digital radio	H04H 20/00
Details of television systems	H04N 5/00

# **Special rules of classification**

In this group it is desirable to add the Orthogonal Indexing Codes of B60K 2360/00 – B60K 2360/96.

# **Glossary of terms**

In this place, the following terms or expressions are used with the meaning indicated:

HUD	head-up display
LED	light emitting diode
OLED	organic light emitting diode
LCD	Liquid crystal display
TFT	thin film transistor
VFD	vacuum fluorescent display

# **Synonyms and Keywords**

In patent documents, the following words/expressions are often used as synonyms:

- "dashboard liner", "cladding" and "padding"
- "instrument cluster", "combined instrument" and "combi instrument"

# B60K 35/10

Input arrangements, i.e. from user to vehicle, associated with vehicle functions or specially adapted therefor

#### References

#### Application-oriented references

Examples of places where the subject matter of this place is covered when specially adapted, used for a particular purpose, or incorporated in a larger system:

		¥
Inpu	it arrangements specially adapted for route navigation	G01C 21/36

# Informative references

Attention is drawn to the following places, which may be of interest for search:

Control levers on arm rests	B60N 2/797
Arrangements of elements of electric circuits for voice control in vehicles	B60R 16/0373
Controlling members, e.g. knobs or handles, in general	G05G 1/00
Input arrangements or combined input and output arrangements for interaction between user and computer in general	G06F 3/01
Touch screens	G06F 3/0488
User interface programs, e.g. command shells, help systems or user interface management systems [UIMS]	G06F 9/451

# Special rules of classification

In this group it is desirable to add the Orthogonal Indexing Codes of B60K 2360/11 - B60K 2360/149.

## B60K 35/20

# Output arrangements, i.e. from vehicle to user, associated with vehicle functions or specially adapted therefor

# References

#### Application-oriented references

Examples of places where the subject matter of this place is covered when specially adapted, used for a particular purpose, or incorporated in a larger system:

Output arrangements specially adapted for route navigation	G01C 21/36
Output arrangements specially adapted for route navigation	0010 21/30

#### Informative references

Attention is drawn to the following places, which may be of interest for search:

Means for informing the driver, warning the driver or prompting a driver	er <u>B60W 50/14</u>
intervention as part of control systems for road vehicle drive control no	ot
related to the control of a particular sub-unit	

# Special rules of classification

In this group it is desirable to add the Orthogonal Indexing Codes of B60K 2360/151 - B60K 2360/1526.

# B60K 35/21

# using visual output, e.g. blinking lights or matrix displays

#### References

#### Informative references

Attention is drawn to the following places, which may be of interest for search:

Control arrangements for varying the light intensity for dashboards	B60Q 3/16
Projection devices for colour picture display in television systems	H04N 9/31

## B60K 35/215

# characterised by the combination of multiple visual outputs, e.g. combined instruments with analogue meters and additional displays

#### References

#### Informative references

Attention is drawn to the following places, which may be of interest for search:

Combined instruments indicating more than one navigational value, e.g.	G01C 23/00
for aircraft	

# B60K 35/22

## **Display screens**

#### References

# Informative references

Indicating arrangements for variable information in which the information	G09F 9/00
is built-up on a support by selection or combination of individual elements	
in general	

# **Glossary of terms**

In this place, the following terms or expressions are used with the meaning indicated:

Display screens	Integrated or non-integrated screens on which information is
	displayed

# B60K 35/23

# Head-up displays [HUD] (optical aspects of head-up displays G02B 27/01)

# Relationships with other classification places

G02B 27/01 covers head-up displays as optical elements or optical systems as such.

Contrary thereto, this subgroup relates to head-up displays as vehicle instruments.

Classification of technical characteristics of the head-up display relating to the vehicle instrument function is therefore classified in this subgroup. Technical characteristics of subject-matter referring to both optical aspects as well as to a vehicle instrument function is classified in <u>G02B 27/01</u> as well as in this subgroup.

#### References

### Limiting references

This place does not cover:

Optical aspects of head-up displays	G02B 27/01

#### **Glossary of terms**

In this place, the following terms or expressions are used with the meaning indicated:

Head-up displays [HUD]	Substantially transparent displays that present information in one
	of the drivers' lines of sight to the outside of the vehicle

# B60K 35/235

# with means for detecting the driver's gaze direction or eye points

## References

### Informative references

Instrument input by detecting viewing direction not otherwise provided for	B60K 2360/149

#### **B60K 35/28**

characterised by the type of the output information, e.g. video entertainment or vehicle dynamics information; characterised by the purpose of the output information, e.g. for attracting the attention of the driver

#### References

#### Informative references

Attention is drawn to the following places, which may be of interest for search:

Selective content distribution in pictorial communication, e.g. interactive	H04N 21/00
television or video on demand in general	

# Special rules of classification

In this group it is desirable to add the Orthogonal Indexing Codes of B60K 2360/16 - B60K 2360/179.

# **B60K 35/29**

Instruments characterised by the way in which information is handled, e.g. showing information on plural displays or prioritising information according to driving conditions

#### References

#### Informative references

Attention is drawn to the following places, which may be of interest for search:

Optical viewing arrangements in vehicles not otherwise provided for	B60R 1/00
---	-----------

## Special rules of classification

In this group it is desirable to add the Orthogonal Indexing Codes of B60K 2360/18 - B60K 2360/199.

#### B60K 35/40

Instruments specially adapted for improving the visibility thereof to the user, e.g. fogging prevention or anti-reflection arrangements

#### References

## Informative references

Antiglare equipment associated with windows or windscreens	B60J 3/00
Optical viewing arrangements in vehicles not otherwise provided for	B60R 1/00
Cleaning windscreens, vehicle windows or optical devices of vehicles	B60S 1/02

## B60K 35/50

Instruments characterised by their means of attachment to or integration in the vehicle (B60K 35/231 takes precedence)

#### References

# Limiting references

This place does not cover:

Head-up displays characterised by their arrangement or structure for	B60K 35/231
integration into vehicles	

#### Informative references

Attention is drawn to the following places, which may be of interest for search:

Arrangements for attaching the dashboard to the vehicle structure	B60K 37/10
Arrangements for holding or mounting radio sets, television sets or telephones	B60R 11/02
Devices for fastening or securing constructional elements or machine parts together	<u>F16B</u>
Arrangements of scales, pointers, lamps or acoustic indicators in automobile speedometers	G01P 1/07

# Special rules of classification

In this group it is desirable to add the Orthogonal Indexing Codes of B60K 2360/816 - B60K 2360/834.

# **B60K 35/60**

Instruments characterised by their location or relative disposition in or on vehicles (arrangements of lighting devices on dashboards B60Q 3/10)

#### References

#### Limiting references

This place does not cover:

Arrangements of lighting devices on dashboards	B60Q 3/10
--	-----------

# Special rules of classification

In this group it is desirable to add the Orthogonal Indexing Codes of B60K 2360/77 - B60K 2360/797.

# **B60K 35/65**

Instruments specially adapted for specific vehicle types or users, e.g. for leftor right-hand drive

## Special rules of classification

In this group it is desirable to add the Orthogonal Indexing Codes of B60K 2360/731 - B60K 2360/741.

## B60K 35/70

# Instrument provisions for avoiding injuries to vehicle occupants in case of accidents

#### References

#### Informative references

Attention is drawn to the following places, which may be of interest for search:

Linings associated with the instrument panel or dashboard as occupant safety arrangement	B60R 21/045
Steering columns incorporating energy-absorbing arrangements, e.g. by being yieldable or collapsible	B62D 1/19
Shock-absorbers using plastic deformation of members in general	F16F 7/12

# B60K 35/85

# Arrangements for transferring vehicle- or driver-related data

#### References

#### Informative references

Attention is drawn to the following places, which may be of interest for search:

Electric circuits for transmission of signals between vehicle parts or subsystems	B60R 16/023
Network arrangements or protocols for supporting network services specially for special-purpose networking environments, e.g. networks in vehicles	H04L 67/12
User interfaces specially adapted for cordless or mobile telephones	H04M 1/724
Wireless communication networks for vehicles	H04W 4/40

# Special rules of classification

In this group it is desirable to add the Orthogonal Indexing Codes of B60K 2360/583 - B60K 2360/595.

## B60K 35/90

Calibration of instruments, e.g. setting initial or reference parameters; Testing of instruments, e.g. detecting malfunction

#### References

#### Informative references

Testing static or dynamic balance of machines or structures in general	<u>G01M</u>
Arrangements for locating electric faults	G01R 31/00
Camera calibration by analysis of captured images in general	G06T 7/80

## **B60K 37/00**

# Dashboards (as road-vehicle superstructure sub-units B62D 25/14)

#### **Definition statement**

This place covers:

The adaptation of instruments in a vehicle dashboard. The main group is in particular directed to the mechanical mounting of instruments to the dashboard or the electrical integration of such instruments in the dashboard (e.g. connection to vehicle bus system). A dashboard related aspects must be present in all cases.

# Relationships with other classification places

<u>B60K 35/00</u> is the general home for documents comprising vehicle related aspects of indication devices.

B60K 37/00 is directed to dashboards and their adaptation in relation to instruments.

<u>B62D 25/14</u> is related to the (internal) structure of the dashboard itself and to dashboards as superstructure sub units (e.g. dashboard structure, fixation).

<u>B60R 11/00</u> is directed to mounting of electronic devices to dashboard (see in particular <u>B60R 2011/0005</u>).

#### References

# Limiting references

This place does not cover:

Dashboard as road vehicle superstructure subunits	B62D 25/14
---	------------

#### Informative references

0Q 3/00
<u>0Q 3/10</u>
0R 11/02
OR 13/0206
4D 43/00
1C 21/00
1D 11/00
2B 27/01
6F 3/00
7B 13/00
7B 15/00
<u>1R</u>
<u>3K</u>
3K 17/96
4B 1/082
1 1 1 1 1 1 1 1 1 1 1 1 1 1 1 1 1 1 1 1

# Special rules of classification

In this main group it is desirable to add the Orthogonal Indexing Codes of <u>B60K 2360/40</u> - <u>B60K 2360/48</u>, <u>B60K 2360/65</u> - <u>B60K 2360/6992</u> and <u>B60K 2360/84</u>.

# **Glossary of terms**

In this place, the following terms or expressions are used with the meaning indicated:

HUD	head-up display
LED	light emitting diode
OLED	organic light emitting diode
LCD	Liquid crystal display
TFT	thin film transistor
VFD	vacuum fluorescent display

# Synonyms and Keywords

In patent documents, the following words/expressions are often used as synonyms:

- "dashboard liner", "cladding" and "padding"
- "instrument cluster", "combined instrument" and "combi instrument"

## B60K 2360/149

# Instrument input by detecting viewing direction not otherwise provided for

## References

#### Informative references

Attention is drawn to the following places, which may be of interest for search:

Head-up displays with means for detecting the driver's gaze direction or	B60K 35/235
eye points	

## Special rules of classification

This indexing code covers all vehicle instruments input devices by detecting viewing direction excluding means for detecting the driver's gaze direction or eye points in head-up displays for which the main trunk symbol <u>B60K 35/235</u> is provided.

## B60K 2360/40

#### Hardware adaptations for dashboards or instruments

#### References

#### Informative references

Electric circuits specially adapted for vehicles and not otherwise provided for; Arrangement of elements of electric circuits specially adapted for vehicles and not otherwise provided for	B60R 16/00
Electric constitutive elements, e.g. wire harnesses or grommets	B60R 16/02

# B60K 2360/583

# Data transfer between instruments

## References

## Informative references

Attention is drawn to the following places, which may be of interest for search:

Electric circuits for transmission of signals between vehicle parts or	B60R 16/023
subsystems	

# B60K 2360/586

## Wired data transfers

## References

#### Informative references

Attention is drawn to the following places, which may be of interest for search:

Electric circuits for transmission of signals between vehicle parts or	B60R 16/023
subsystems	

# B60K 2360/589

# Wireless data transfers

# References

## Informative references

subsystems	<u>23</u>
ous systems	