UNITED STATES PATENT AND TRADEMARK OFFICE

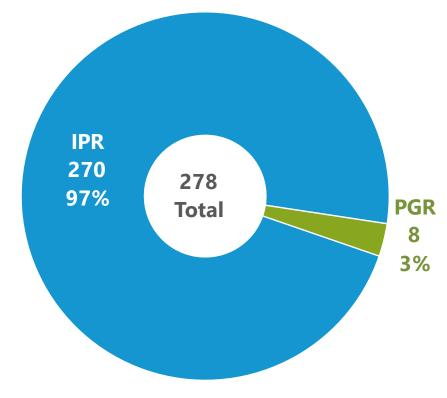


PTAB Trial Statistics FY24 Q1 Outcome Roundup IPR, PGR

Patent Trial and Appeal Board Fiscal Year 2024 1st Quarter



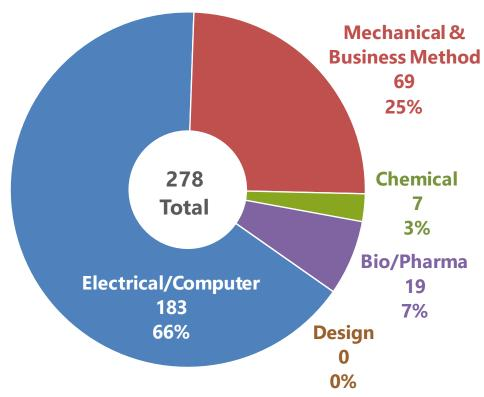
Petitions filed by trial type







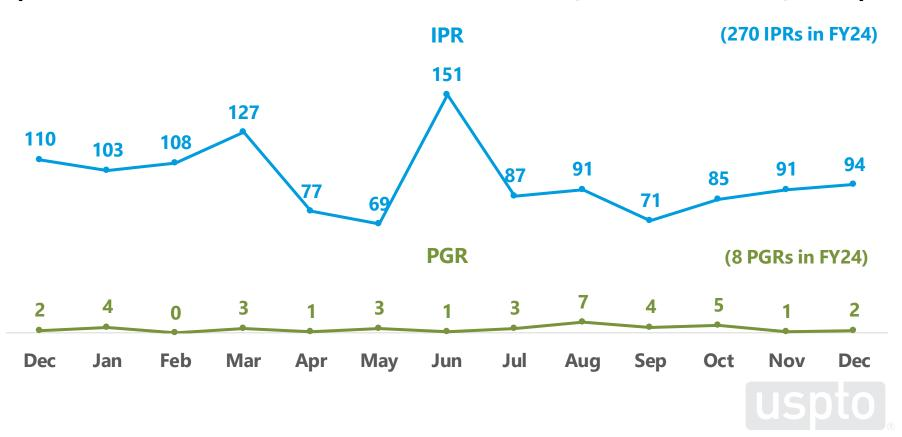
Petitions filed by technology





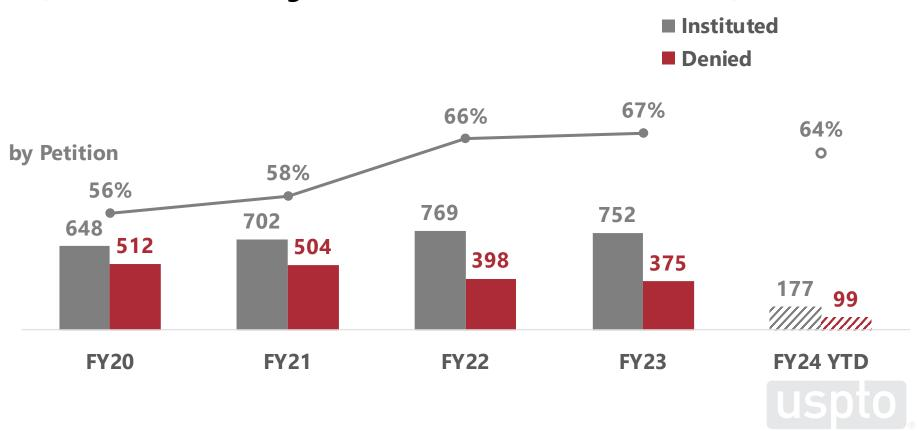
Petitions filed by month

(December 2023 and Prior 12 Months: Dec. 1, 2022 to Dec. 31, 2023)



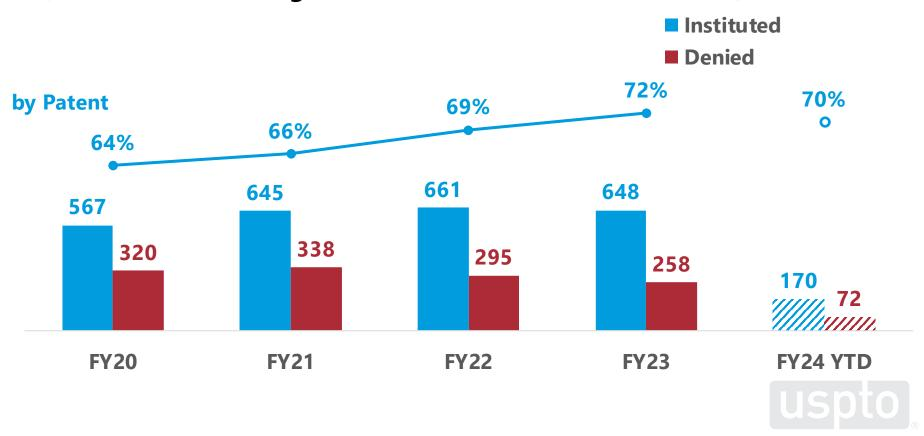
Institution rates by petition

(FY20 to FY24 through Q1: Oct. 1, 2019 to Dec. 31, 2023)




Institution rates by patent

(FY20 to FY24 through Q1: Oct. 1, 2019 to Dec. 31, 2023)



Institution rates by technology

(FY24 through Q1: Oct. 1, 2023 to Dec. 31, 2023)

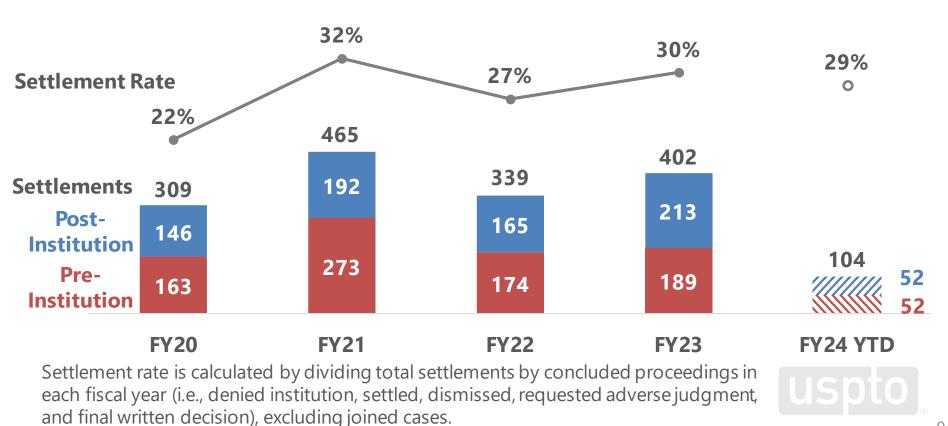


Institution rate for each technology is calculated by dividing petitions instituted by decisions on institution (i.e., petitions instituted plus petitions denied). The outcomes of decisions on institution responsive to requests for rehearing are excluded.



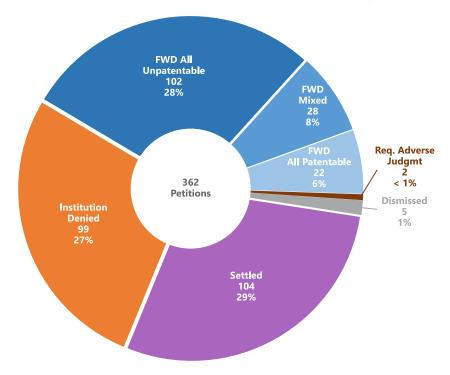
Settlements

(FY20 to FY24 through Q1: Oct. 1, 2019 to Dec. 31, 2023)



Outcomes by petition

(FY24 through Q1: Oct. 1, 2023 to Dec. 31, 2023)

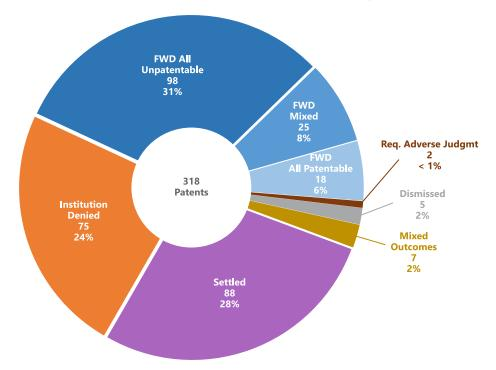


FWD patentability or unpatentability reported with respect to the claims at issue in the FWD. Joined cases are excluded.



Outcomes by patent

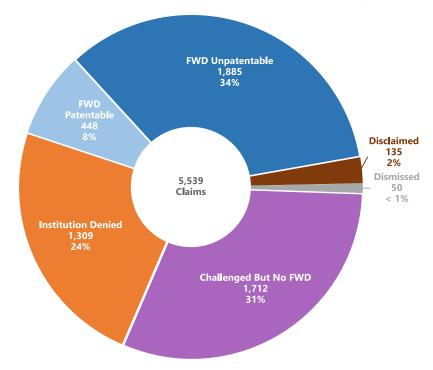
(FY24 through Q1: Oct. 1, 2023 to Dec. 31, 2023)



FWD patentability or unpatentability reported with respect to the claims at issue in the FWD. "Mixed Outcome" is shown for patents receiving more than one type of outcome from the list of: denied, settled, dismissed, and/or req. adverse judgement only. A patent is listed in a FWD category if it ever received a FWD, regardless of other outcomes.



Outcomes by claim challenged





Claim outcomes

