UNITED STATES PATENT AND TRADEMARK OFFICE



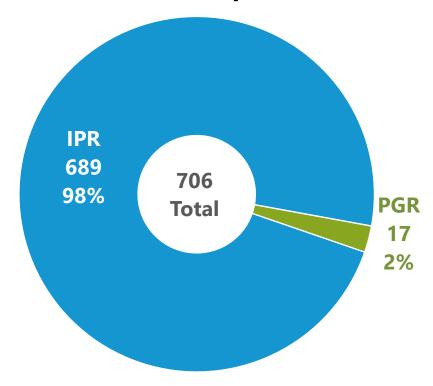
PTAB Trial Statistics April 2024 IPR, PGR

Patent Trial and Appeal Board



Petitions filed by trial type

(FY24 through April: Oct. 1, 2023 to Apr. 30, 2024)

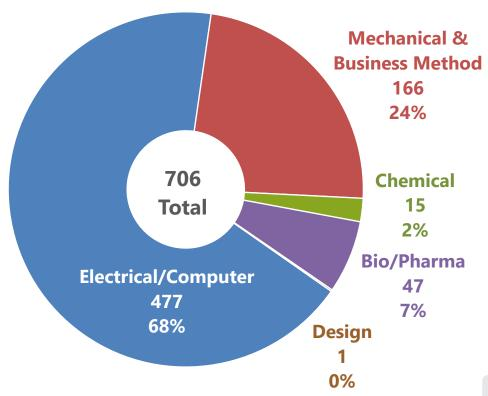






Petitions filed by technology

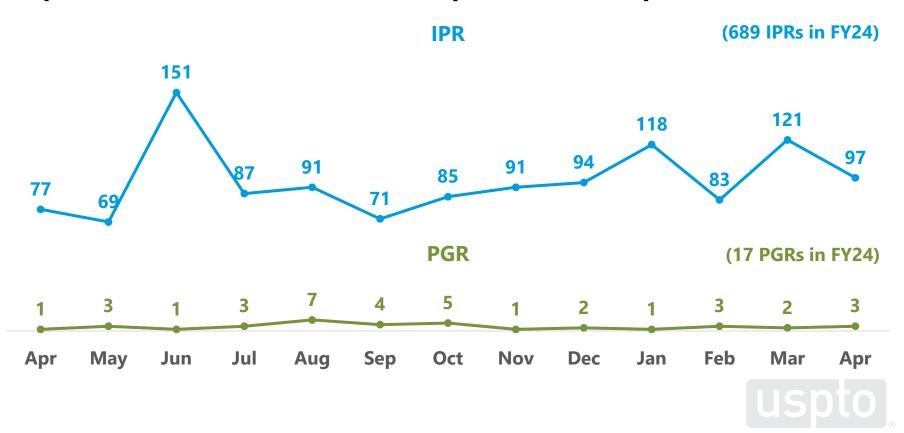
(FY24 through April: Oct. 1, 2023 to Apr. 30, 2024)





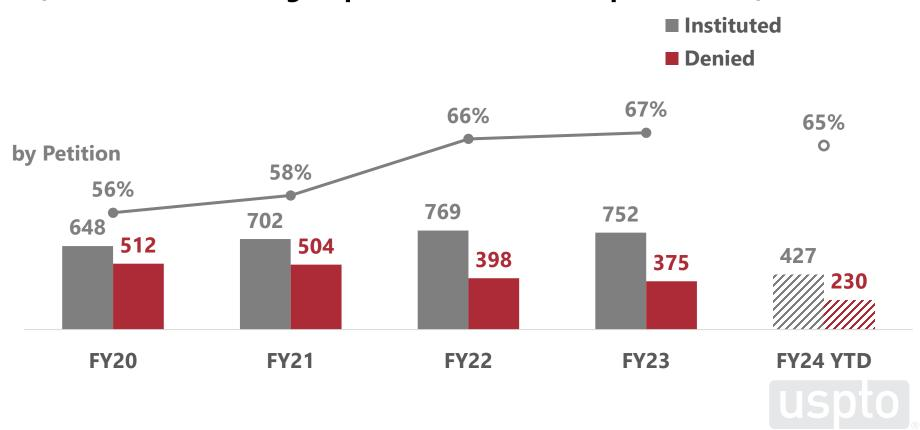
Petitions filed by month

(April 2024 and Prior 12 Months: Apr. 1, 2023 to Apr. 30, 2024)



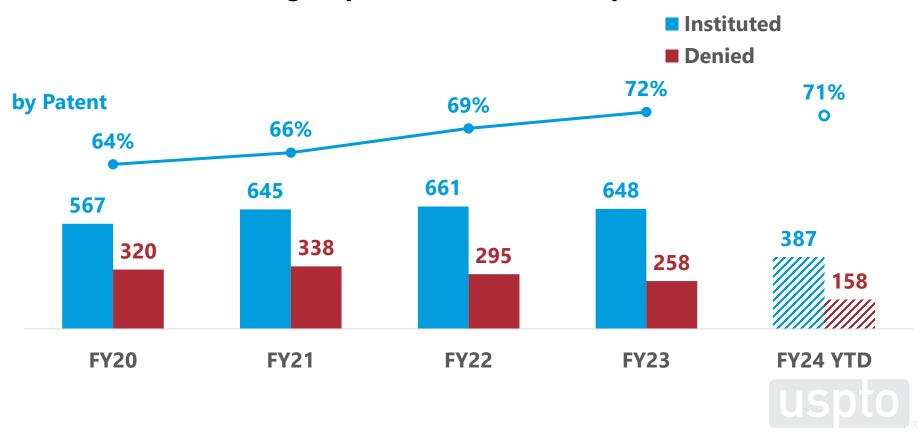
Institution rates by petition

(FY20 to FY24 through April: Oct. 1, 2019 to Apr. 30, 2024)



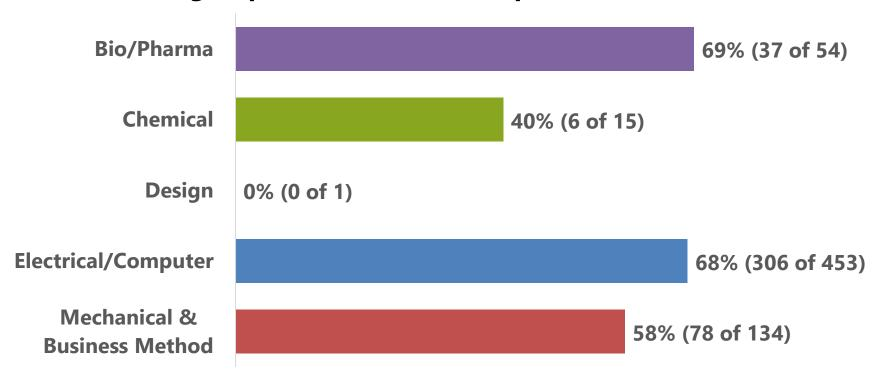
Institution rates by patent

(FY20 to FY24 through April: Oct. 1, 2019 to Apr. 30, 2024)



Institution rates by technology

(FY24 through April: Oct. 1, 2023 to Apr. 30, 2024)



Institution rate for each technology is calculated by dividing petitions instituted by decisions on institution (i.e., petitions instituted plus petitions denied). The outcomes of decisions on institution responsive to requests for rehearing are excluded.



Settlements

(FY20 to FY24 through April: Oct. 1, 2019 to Apr. 30, 2024)

