UNITED STATES PATENT AND TRADEMARK OFFICE



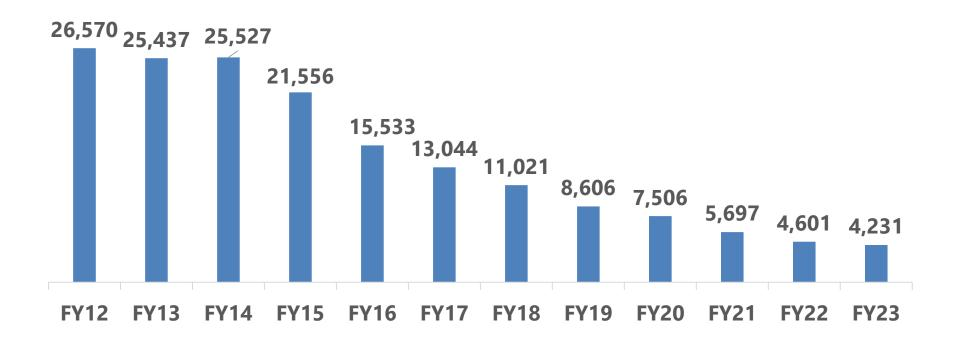
Appeal and Interference statistics

Patent Trial and Appeal Board September 30, 2023



Pending appeals FY12 to FY23

(Sept. 30, 2012 - Sep. 30, 2023)

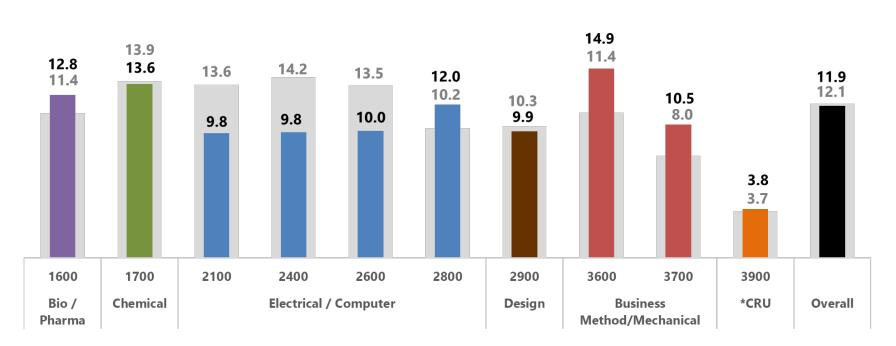




Pendency of decided appeals

(Jul. – Sep. 2022 compared to Jul. – Sep. 2023)

FY22



FY23

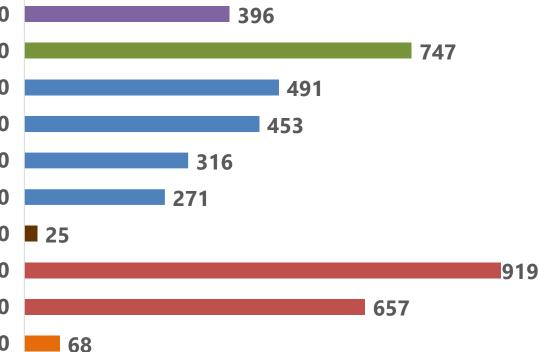
Pendency is calculated as average months from Board receipt date to final decision.

Pendency is calculated for a three month period compared to the same period the previous year.

*CRU (Central Reexamination Unit) decisions include *ex parte* reexams, *inter partes* reexam, supplemental examination review, and reissues from all technologies.

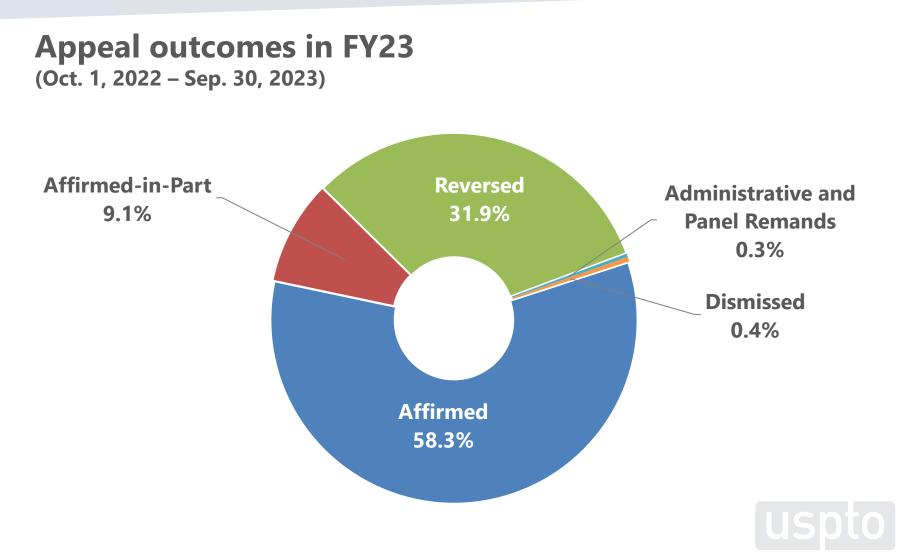
Appeal intake in FY23 (Oct. 1, 2022 – Sep. 30, 2023)

Bio/Pharma 1600 Chemical 1700 **Electrical/Computer 2100 Electrical/Computer 2400 Electrical/Computer 2600 Electrical/Computer 2800** Design 2900 **Business Method/Mechanical 3600 Business Method/Mechanical 3700** *Central Reexamination Unit 3900



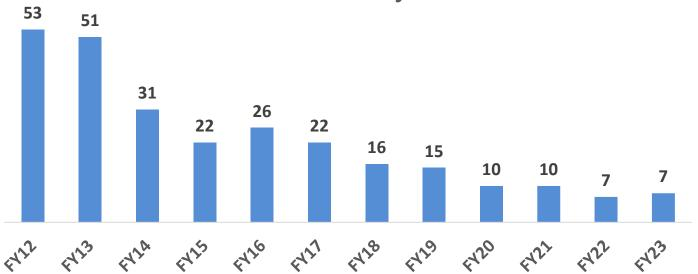
*The Central Reexamination Unit includes ex parte reexams, inter partes reexams, supplemental examination reviews and reissues from all technologies.





Interference inventory over time

(Sept. 30, 2012 – Sep. 30, 2023)



Interference Inventory Over Time



