UNITED STATES PATENT AND TRADEMARK OFFICE



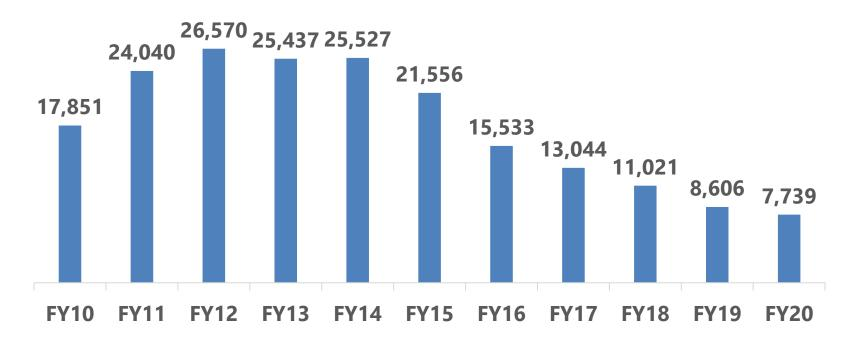
Appeal and Interference statistics

Patent Trial and Appeal Board May 31, 2020



Pending appeals FY10 to FY20

(Sept. 30, 2010 - May 31, 2020)

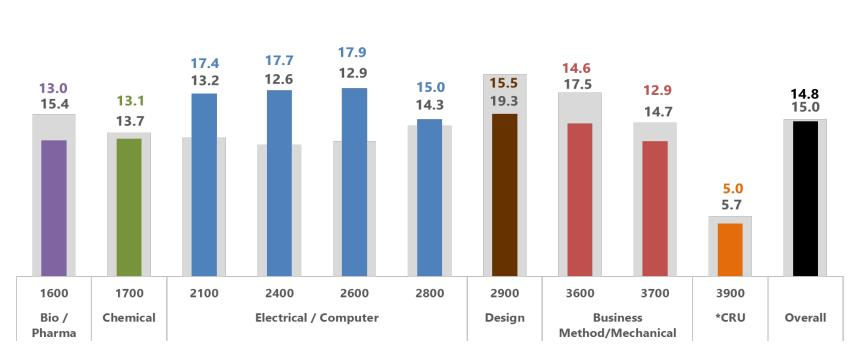




Pendency of decided appeals

(Mar. 2019 - May 2019 compared to Mar. 2020 - May 2020)

■ FY19



FY20

Pendency is calculated as average months from Board receipt date to final decision.

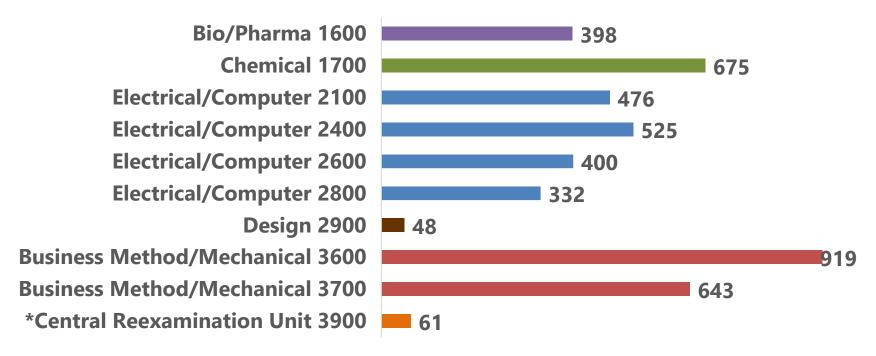
Pendency is calculated for a three month period compared to the same period the previous year.



^{*}CRU (Central Reexamination Unit) decisions include 14 ex parte reexams, 4 inter partes reexam, 1 supplemental examination reviews, and 9 reissues from all technologies for Mar. – May FY20.

Appeal intake in FY20

(Oct. 1, 2019 – May 31, 2020)

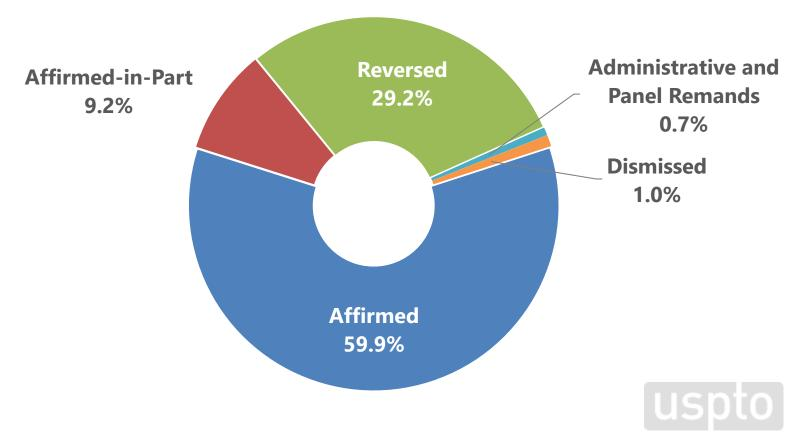


^{*}The Central Reexamination Unit includes ex parte reexams, inter partes reexams, supplemental examination reviews and reissues from all technologies.



Appeal outcomes in FY20

(Oct. 1, 2019 - May 31, 2020)



Interference inventory

(Sept. 30, 2008 - May 31, 2020)

