UNITED STATES PATENT AND TRADEMARK OFFICE



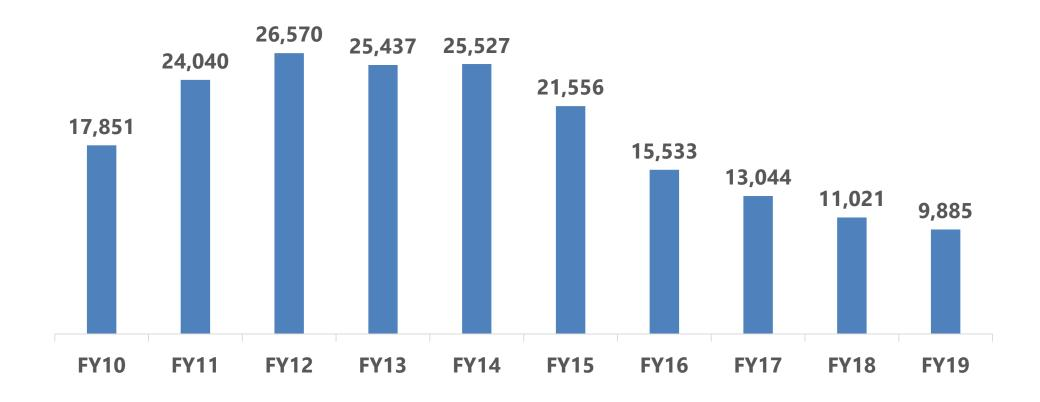
Appeal and Interference statistics

Patent Trial and Appeal Board February 28, 2019



Pending appeals FY10 to FY19

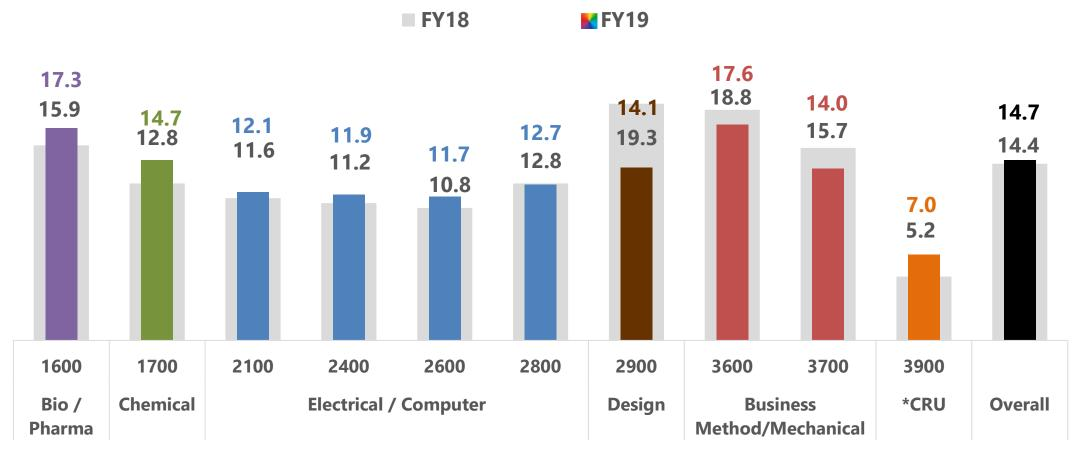
(Sept. 30, 2010 – Feb. 28, 2019)





Pendency of decided appeals in FY18 and FY19

(Dec. – Feb. FY18 compared to Dec. – Feb. FY19)



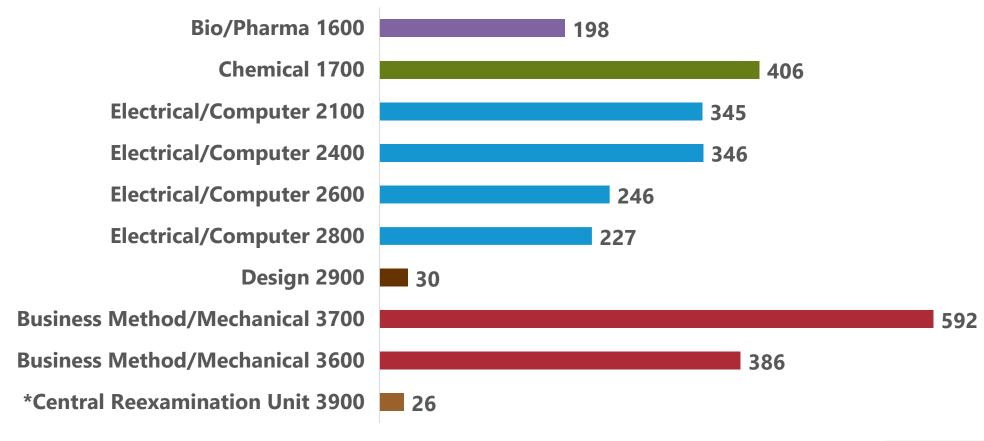
Pendency is calculated as average months from Board receipt date to final decision.

Pendency is calculated for a three month period compared to the same period the previous year.

^{*}CRU (Central Reexamination Unit) decisions include 7 ex parte reexams, 6 inter partes reexams, 1 supplemental examination review and 3 reissues from all technologies.

Appeal intake in FY19

(Oct. 1, 2018 to Feb. 28, 2019)

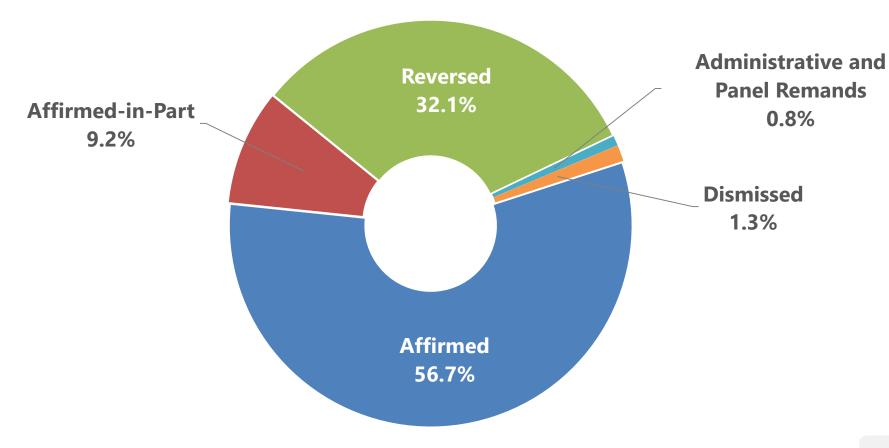


^{*}The Central Reexamination Unit includes ex parte reexams, inter partes reexams, supplemental examination reviews and reissues from all technologies.



Appeal outcomes in FY19

(Oct. 1, 2018 to Feb. 28, 2019)



Interference inventory

(Sept. 30, 2008 to Feb. 28, 2019)

