## UNITED STATES PATENT AND TRADEMARK OFFICE



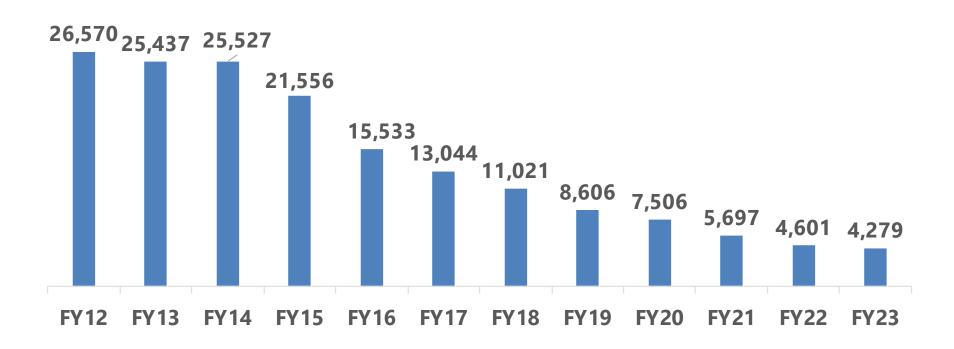
# **Appeal and Interference statistics**

Patent Trial and Appeal Board August 31, 2023



### **Pending appeals FY12 to FY23**

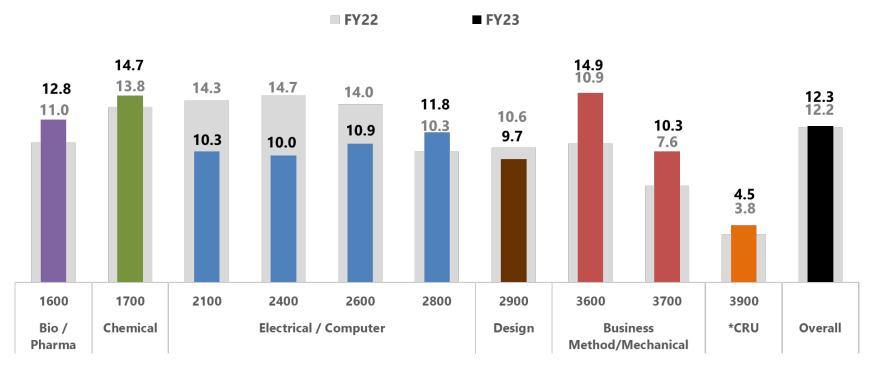
(Sept. 30, 2012 – Aug. 31, 2023)





#### Pendency of decided appeals

(Jun. 2022 - Aug. 2022 compared to Jun. 2023 - Aug. 2023)



Pendency is calculated as average months from Board receipt date to final decision.

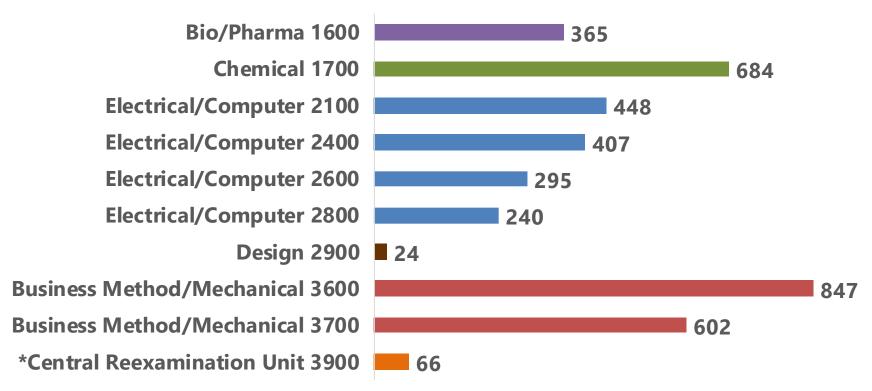
Pendency is calculated for a three month period compared to the same period the previous year.



<sup>\*</sup>CRU (Central Reexamination Unit) decisions include ex parte reexams, inter partes reexam, supplemental examination review, and reissues from all technologies.

#### **Appeal intake in FY23**

(Oct. 1, 2022 – Aug. 31, 2023)



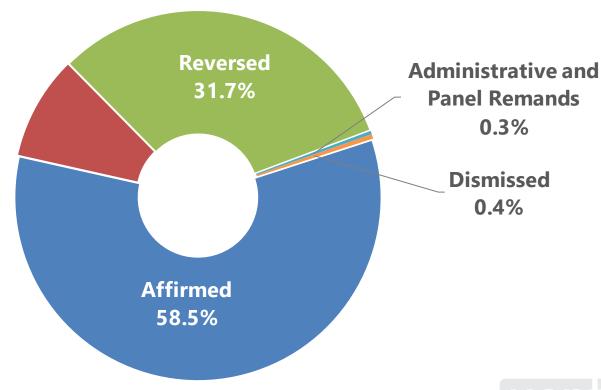
<sup>\*</sup>The Central Reexamination Unit includes ex parte reexams, interpartes reexams, supplemental examination reviews and reissues from all technologies.



#### **Appeal outcomes in FY23**

(Oct. 1, 2022 - Aug. 31, 2023)

Affirmed-in-Part 9.1%





#### Interference inventory over time

(Sept. 30, 2012 - Aug. 31, 2023)

