UNITED STATES PATENT AND TRADEMARK OFFICE



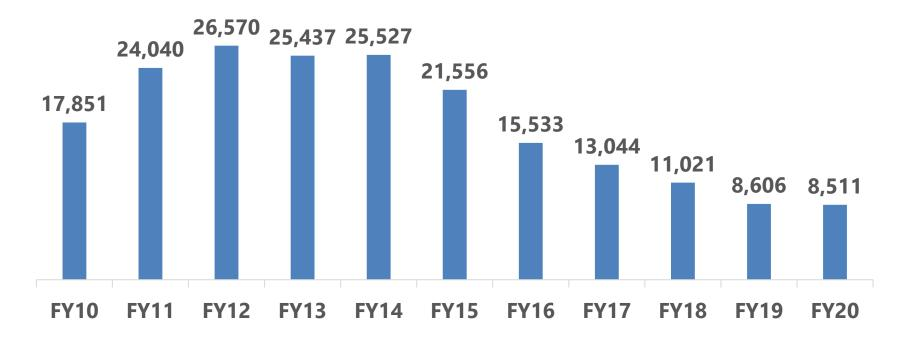
Appeal and Interference statistics

Patent Trial and Appeal Board October 31, 2019

> UNITED STATES PATENT AND TRADEMARK OFFICE

Pending appeals FY10 to FY20

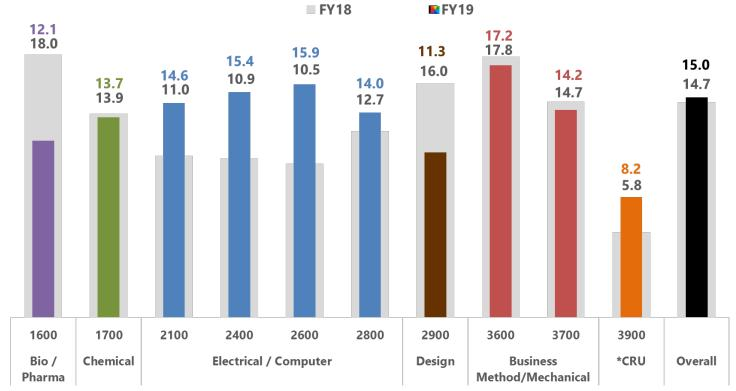
(Sept. 30, 2010 - Oct. 31, 2019)





Pendency of decided appeals

(Aug. – Oct. 2018 compared to Aug. – Oct. 2019)



Pendency is calculated as average months from Board receipt date to final decision.

Pendency is calculated for a three month period compared to the same period the previous year.

*CRU (Central Reexamination Unit) decisions include 6 *ex parte* reexams, 2 *inter partes* reexams, 0 supplemental examination reviews, and 3 reissues from all technologies for Aug. – Oct. 2019.

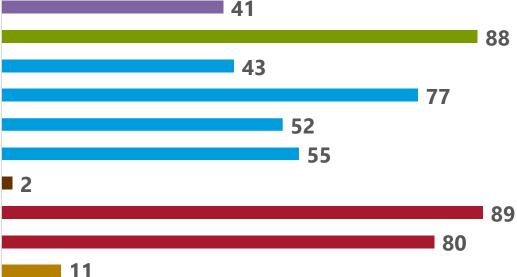


4

Appeal intake in FY20

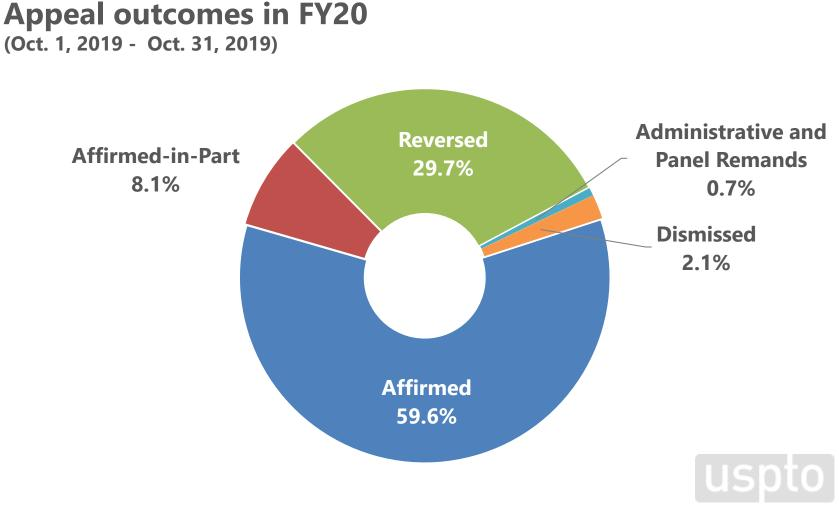
(Oct. 1, 2019 – Oct. 31, 2019)

Bio/Pharma 1600 Chemical 1700 Electrical/Computer 2100 Electrical/Computer 2400 Electrical/Computer 2600 Electrical/Computer 2800 Design 2900 2 2 Business Method/Mechanical 3600 Business Method/Mechanical 3700 *Central Reexamination Unit 3900



*The Central Reexamination Unit includes ex parte reexams, inter partes reexams, supplemental examination reviews and reissues from all technologies.





Interference inventory

(Sept. 30, 2008 – Oct. 31, 2019)



uspto

