UNITED STATES PATENT AND TRADEMARK OFFICE



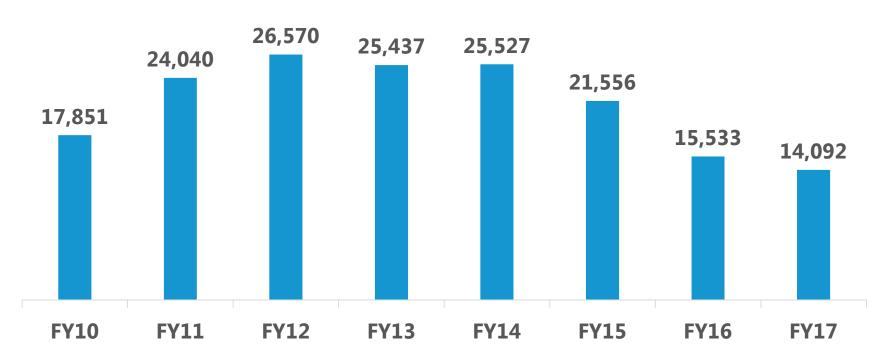
Appeal and Interference Statistics

Patent Trial and Appeal Board June 2017

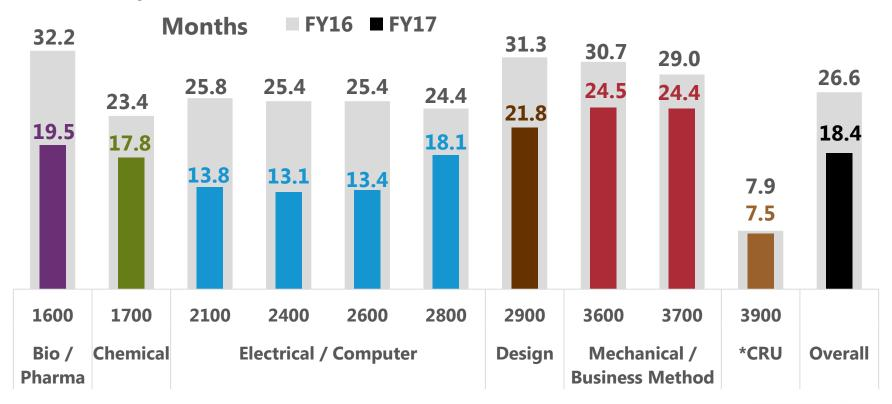


Pending Appeals

(FY10 to FY17: 10/1/09 to 6/30/17)



Pendency of Decided Appeals in FY16 and FY17 (6/30/16 compared to 6/30/17)

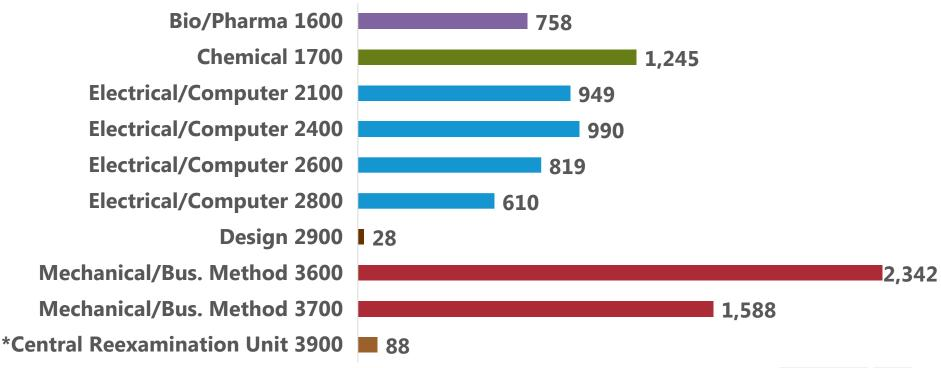


Pendency is calculated as average months from Board receipt date to final decision. *CRU (Central Reexamination Unit) includes ex parte reexams, inter partes reexams, supplemental examination reviews and reissues from all technologies.



Appeal Intake in FY17

(10/1/16 to 6/30/17)

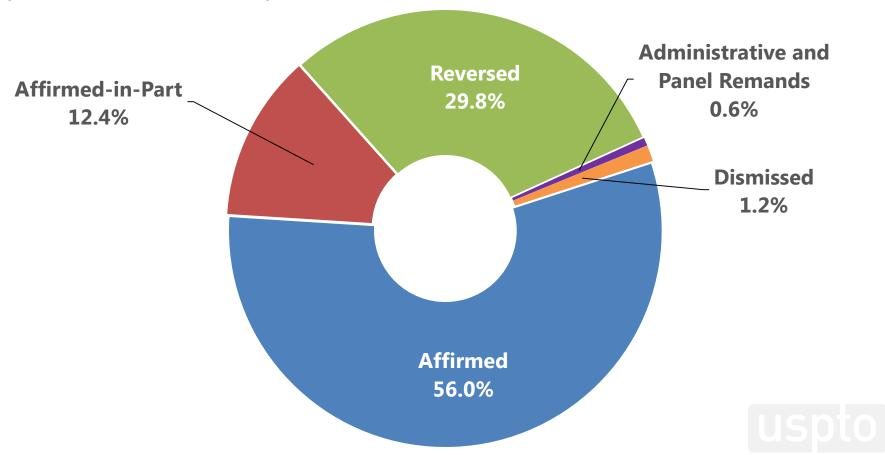


^{*}The Central Reexamination Unit includes ex parte reexams, inter partes reexams, supplemental examination reviews and reissues from all technologies.



Appeal Outcomes in FY17

(FY17: 10/1/16 to 6/30/17)



Interference Inventory

(FY08 to FY17: 10/1/07 to 6/30/17)

