#### UNITED STATES PATENT AND TRADEMARK OFFICE



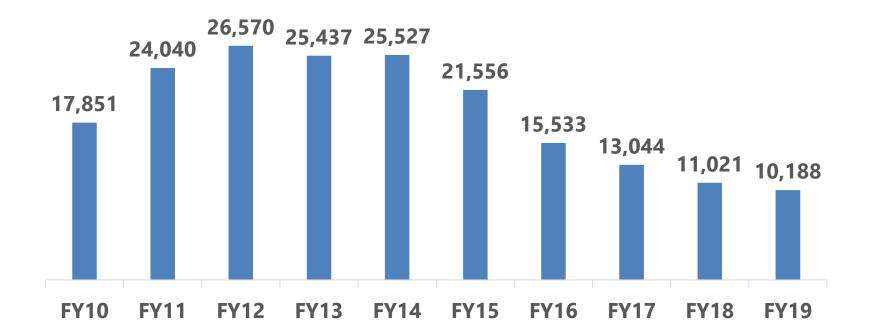
# Appeal and Interference statistics

## Patent Trial and Appeal Board January 31, 2019



### Pending appeals FY10 to FY19

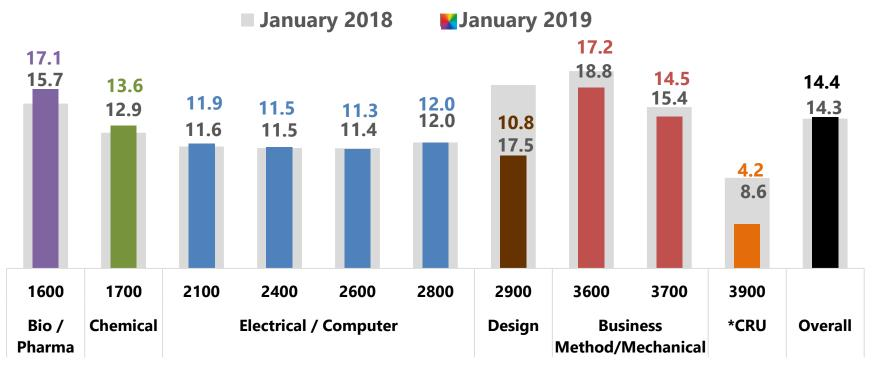
(Sept. 30, 2010 – Jan. 31, 2019)





#### Pendency of decided appeals in FY18 and FY19

(January 2018 compared to January 2019 in months)

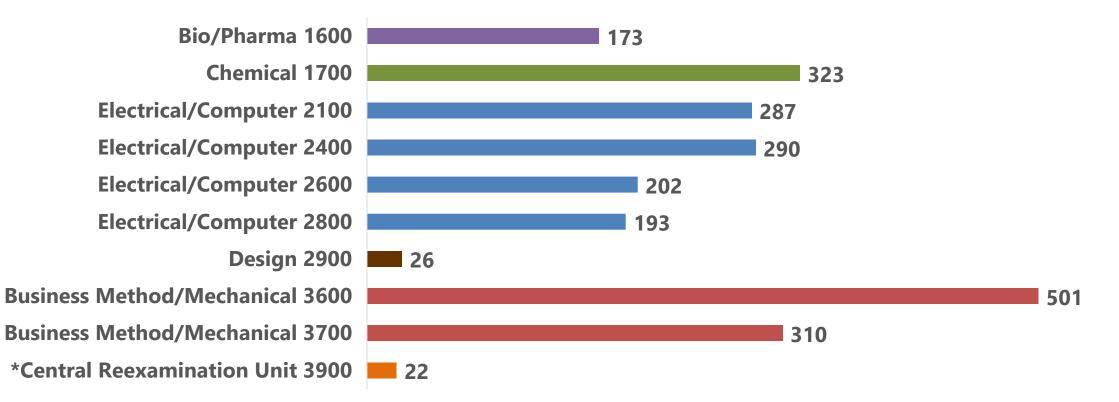


Pendency is calculated as average months from Board receipt date to final decision.

\*CRU (Central Reexamination Unit) decisions include 7 ex parte reexams, 6 inter partes reexams, 1 supplemental examination review and 3 reissues from all technologies.

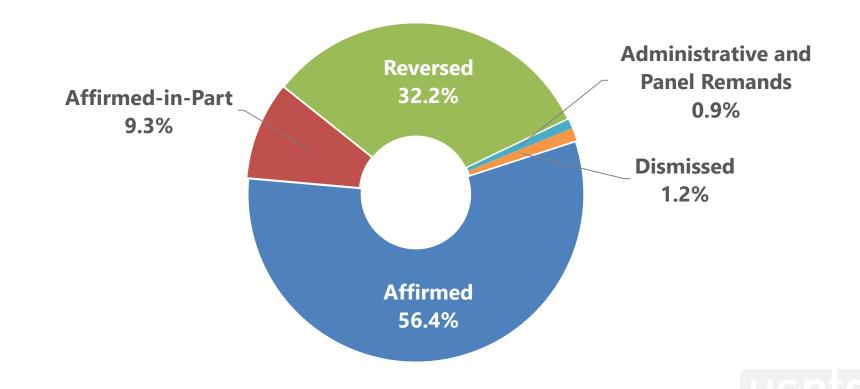
## **Appeal intake in FY19**

(Oct. 1, 2018 – Jan. 31, 2019)



\*The Central Reexamination Unit includes ex parte reexams, inter partes reexams, supplemental examination reviews and reissues from all technologies.

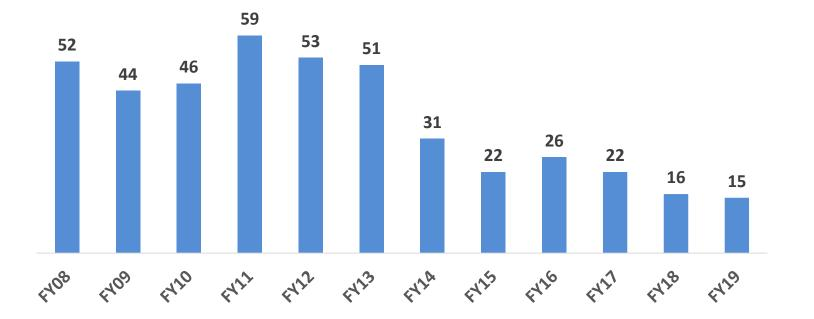
#### Appeal outcomes in FY19 (Oct. 1, 2018 to Jan. 31, 2019)



6

#### **Interference inventory**

(Sept. 30, 2008 to Jan. 31, 2019)



uspto

