UNITED STATES PATENT AND TRADEMARK OFFICE



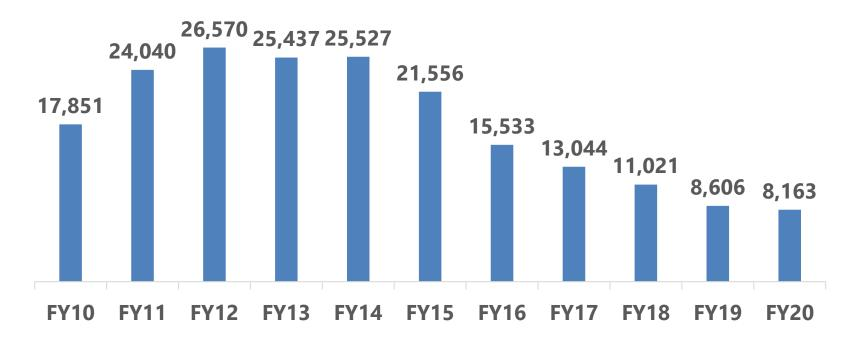
Appeal and Interference statistics

Patent Trial and Appeal Board February 29, 2020



Pending appeals FY10 to FY20

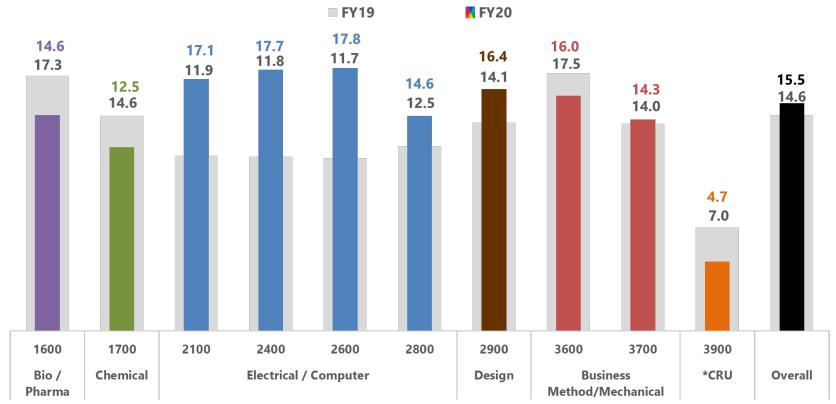
(Sept. 30, 2010 – Feb. 29, 2020)





Pendency of decided appeals

(Dec. 2018 – Feb. 2019 compared to Dec. 2019 – Feb. 2020)



Pendency is calculated as average months from Board receipt date to final decision.

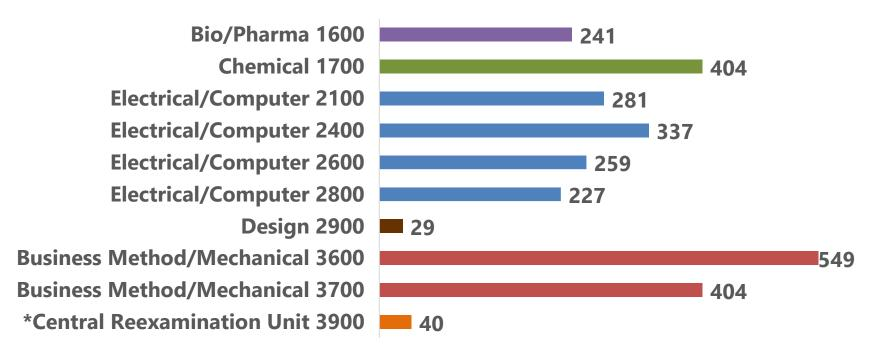
Pendency is calculated for a three month period compared to the same period the previous year.



^{*}CRU (Central Reexamination Unit) decisions include 10 *ex parte* reexams, 5 *inter partes* reexam, 0 supplemental examination reviews, and 10 reissues from all technologies for Nov. 2019– Jan. 2020.

Appeal intake in FY20

(Oct. 1, 2019 - Feb. 29, 2020)

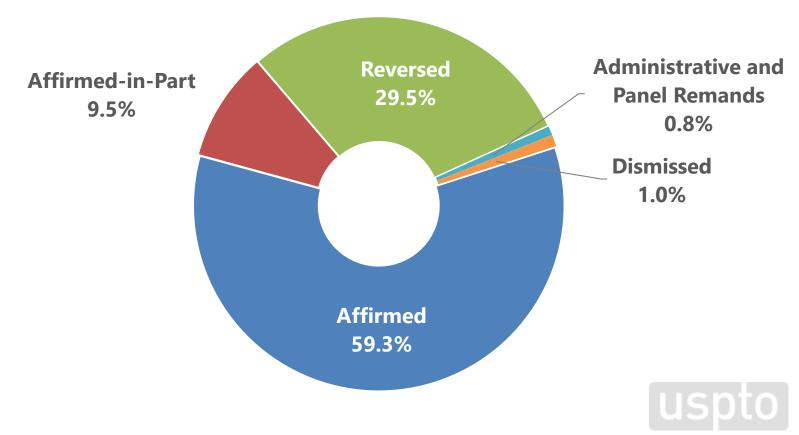


^{*}The Central Reexamination Unit includes ex parte reexams, inter partes reexams, supplemental examination reviews and reissues from all technologies.



Appeal outcomes in FY20

(Oct. 1, 2019 - Feb. 29, 2020)



Interference inventory

(Sept. 30, 2008 – Feb. 29, 2020)

