#### UNITED STATES PATENT AND TRADEMARK OFFICE



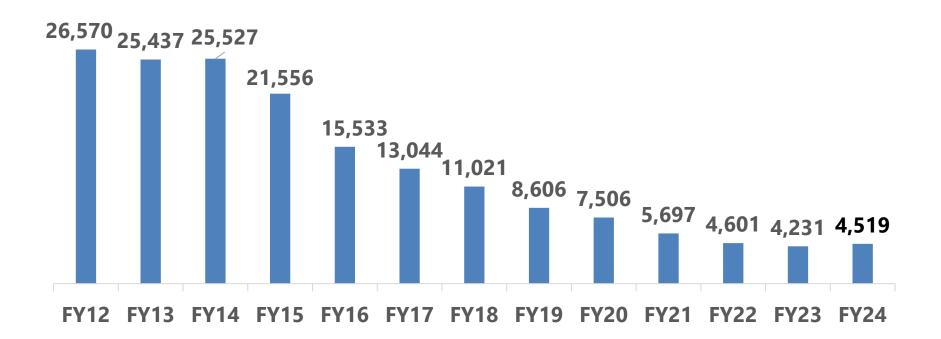
# **Appeal and Interference Statistics**

## Patent Trial and Appeal Board February 29, 2024



### Pending appeals FY12 to FY24

(Sept. 30, 2012 - Feb. 29, 2024)

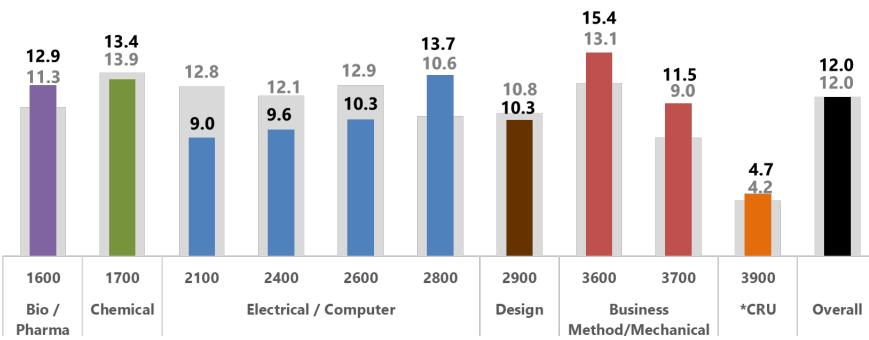




#### Pendency of decided appeals

(Dec. 2022 - Feb. 2023 compared to Dec. 2023 - Feb. 2024)

FY23



■ FY24

Pendency is calculated as average months from Board receipt date to final decision.

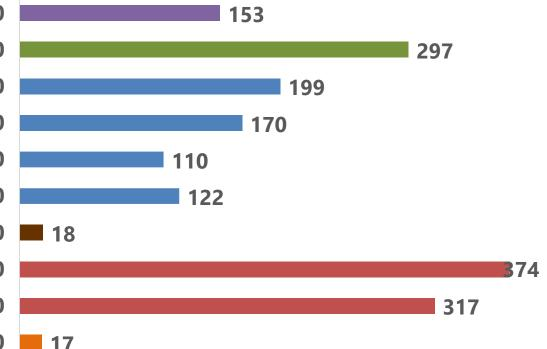
Pendency is calculated for a three month period compared to the same period the previous year.

\*CRU (Central Reexamination Unit) decisions include *ex parte* reexams, *inter partes* reexam, supplemental examination review, and reissues from all technologies.

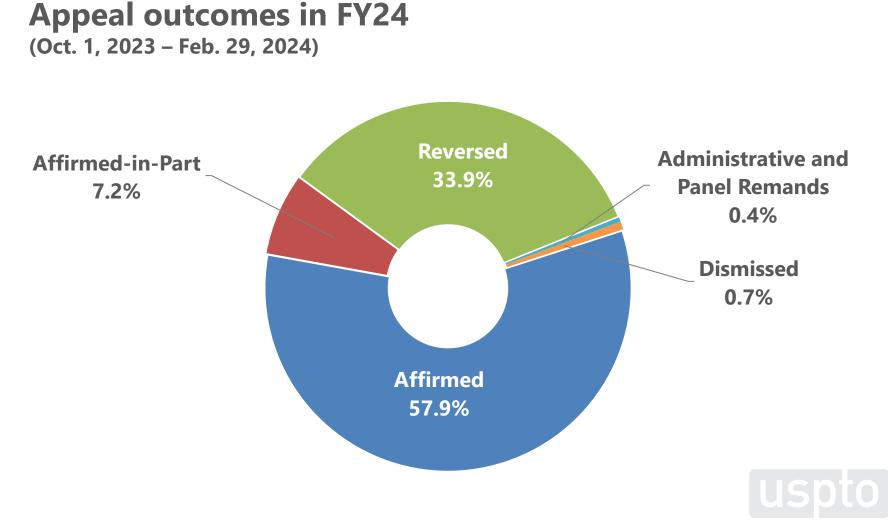


**Appeal intake in FY24** (Oct. 1, 2023 – Feb. 29, 2024)

**Bio/Pharma 1600** Chemical 1700 **Electrical/Computer 2100 Electrical/Computer 2400 Electrical/Computer 2600 Electrical/Computer 2800** Design 2900 **Business Method/Mechanical 3600 Business Method/Mechanical 3700** \*Central Reexamination Unit 3900



\*The Central Reexamination Unit includes ex parte reexams, inter partes reexams, supplemental examination reviews and reissues from all technologies.



#### Interference inventory over time

(Sept. 30, 2012 - Feb 29, 2024)





