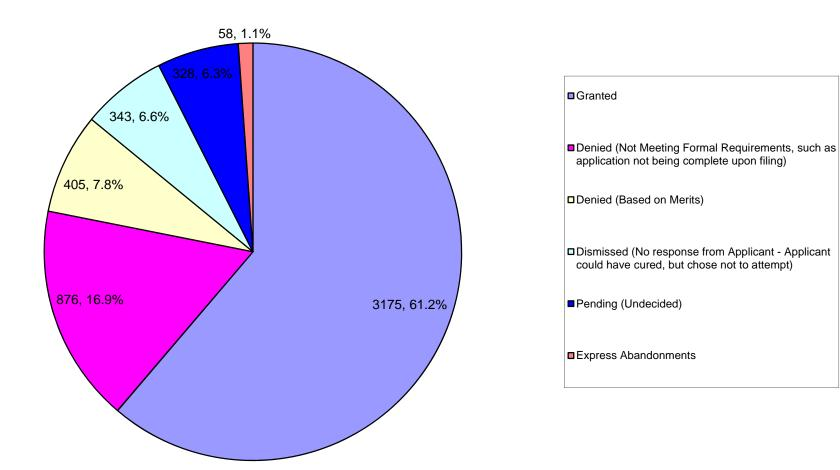
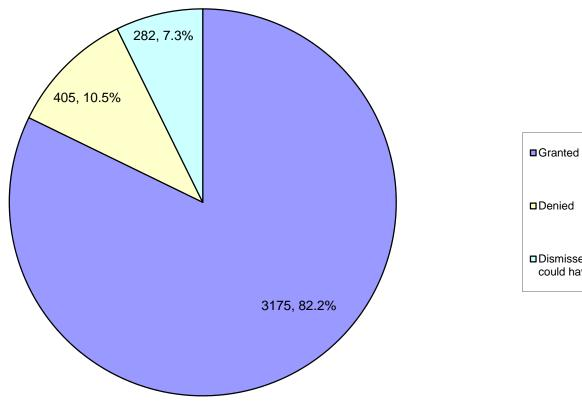
Cumulative AE Petitions Status (all filed N= 4996 as of 04/09/12, Status as of 04/09/12)

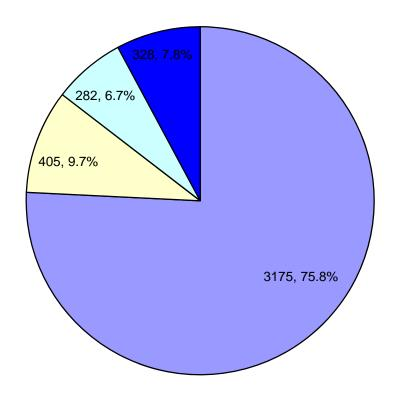


Cumulative
AE Petitions Decided on Merits/Substance
(those that meet formal requirements, Applications filed through 04/09/12,
N = 3797, Status as of 04/09/12)



| ■Granted |
|---|
| □Denied |
| □ Dismissed (No response from Applicant - Applicant could have cured, but chose not to respond) |

Cumulative
AE Petitions Decided on Merits or Pending
(Applications filed through 04/09/12, N = 4011)
Status as of 04/09/12.



□ Granted
□ Denied
□ Dismissed (No response from Applicant - Applicant could have cured, but chose not to respond)
□ Pending (Undecided)

| AE Petition Status | | |
|-----------------------------------|------------------------|------------|
| Petition Status | Number of Applications | Percentage |
| Granted | 3175 | 61.2% |
| Denied (Not Meeting Formal | | |
| Requirements, such as application | | |
| not being complete upon filing) | 876 | 16.9% |
| Denied (Based on Merits) | 405 | 7.8% |
| Dismissed (No response from | | |
| Applicant - Applicant could have | | |
| cured, but chose not to attempt) | 343 | 6.6% |
| Pending (Undecided) | 328 | 6.3% |
| Express Abandonments | 58 | 1.1% |
| Total | 5185 | |

| | First Office Actions | |
|-------------------------------|------------------------|------------|
| | Number of Applications | Percentage |
| Rejection | 1753 | 55.2% |
| Ex parte Quayle | 6 | 0.2% |
| Allowed | 1352 | 42.6% |
| Abandoned before first action | 6 | 0.2% |
| Pending | 58 | 1.8% |
| Total | 3175 | |

| | AE Final Disposition (as defined in the Fed. Reg. Notice) | |
|---------------------------|---|------------|
| | | |
| | Number of Applications | Percentage |
| Allowed | 1948 | |
| Abandoned | 115 | |
| Final Rejection | 983 | |
| Total | 3046 | 95.9% |
| Pending Final Disposition | 129 | 4.1% |